

Rich E. Blanchard Managing Director, RICH Home Loans LLC NMLS: 492461 1550 Wewatta St., 2nd Floor Denver, CO 80202

Office: 720.619.9900 Mobile: 303.328.7047 Fax: 214.975.2874

richblanchard@richhomeloans.com

View My Website

Mortgage Rates In Best Territory Since February

This week's mortgage rates are hard to compare to last week's. There are two simple reasons for this.

The **first** is the recent removal of the adverse market fee that artificially increased rates for refinance transactions starting late last summer (discussed in greater detail last week).

The **second** is the general strength in the bond market compared to last week. Mortgage rates are, after all, based on trading levels in the bond market where higher prices coincide with lower yields/rates. This is why mortgage rates and certain bond yields tend to correlate so well.

The 10yr Treasury yield is the perennial benchmark for mortgage rates. Even though the correlation occasionally breaks down completely, it still does a great job of capturing momentum shifts for the overall bond market.

Recent momentum has been almost exclusively toward **lower** rates/yields. In the short term, bonds benefited this week from their European counterparts as the European Central Bank maintained its rate-friendly stance. Germany's 10yr yield is the closest thing we have to a hypothetical "EU 10yr yield."

National Average Mortgage Rates



	Rate	Change	Points	
Mortgage News Daily				
30 Yr. Fixed	7.10%	+0.01	0.00	
15 Yr. Fixed	6.57%	+0.01	0.00	
30 Yr. FHA	6.64%	+0.02	0.00	
30 Yr. Jumbo	7.35%	0.00	0.00	
5/1 ARM	7.30%	0.00	0.00	
Freddie Mac				
30 Yr. Fixed	7.02%	-0.42	0.00	
15 Yr. Fixed	6.28%	-0.48	0.00	
Rates as of: 5/20				

Market Data

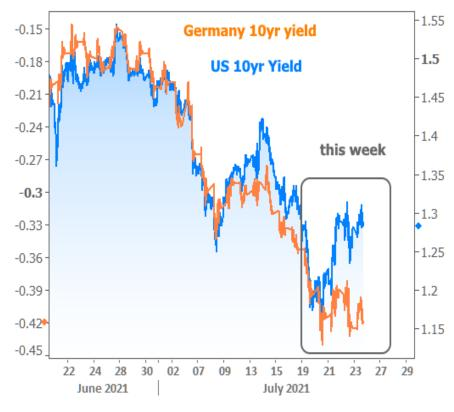
	Price / Yield	Change
MBS UMBS 6.0	100.35	-0.05
MBS GNMA 6.0	100.73	-0.04
10 YR Treasury	4.4458	+0.0235
30 YR Treasury	4.5840	+0.0230

Pricing as of: 5/20 5:47PM EST

Recent Housing Data

		Value	Change
Mortgage Apps	May 15	198.1	+0.51%
Building Permits	Mar	1.46M	-3.95%
Housing Starts	Mar	1.32M	-13.15%
New Home Sales	Mar	693K	+4.68%
Pending Home Sales	Feb	75.6	+1.75%
Existing Home Sales	Feb	3.97M	-0.75%
Builder Confidence	Mar	51	+6.25%

© 2024 MBS Live, LLC. - This newsletter is a service of MarketNewsletters.com.



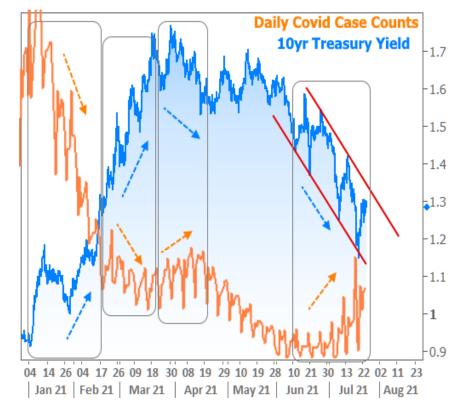
Based on the chart above, US rates weren't solely relying on European influence. Volatility in the **stock market** helps explain the divergence as traders moved away from risk early this week and back in the other direction as the week progressed.



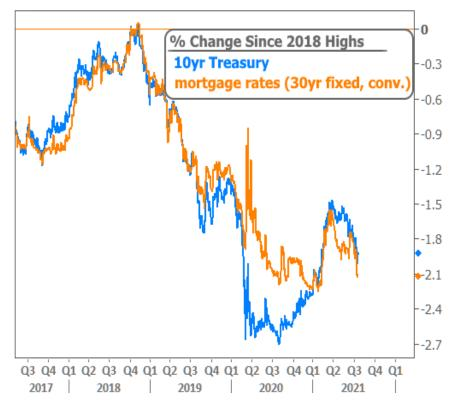
© 2024 MBS Live, LLC. - This newsletter is a service of MarketNewsletters.com.

Much of the risk aversion is predicated on **fear and uncertainty** surrounding rising covid case counts, especially as they concern the delta variant of the virus. Investors conclude that, as long as that uncertainty persists, the Fed won't be in a position to start winding down its rate-friendly bond buying program, nor will the economy be firing on as many cylinders as it otherwise might.

These are the core reasons that noticeable shifts in case counts have produced a reliable reaction in rates/yields. In the **simplest terms: more covid = lower rates** and less covid = higher rates, all other things being equal.



How have mortgage rates fared relative to Treasury yields? Fairly well! In fact, mortgages are much **closer to all-time lows** than Treasury yields. Either way, you'd have to go back to February to see anything lower.



If the bond market paid attention to the European Central Bank this week, then next week is at least as important with the Federal Reserve releasing its latest policy statement on Wednesday afternoon.

The Fed is **not yet** in a position to make any substantive changes to current policy. Nonetheless, investors will be paying careful attention to the verbiage of the announcement (as well as the press conference with Fed Chair Powell) for clues as to how and when policies may change in the future.

Subscribe to my newsletter online at: http://housingnewsletters.com/richhomeloans

Recent Economic Data

Date	Event	Actual	Forecast	Prior
Monday, J	Monday, Jul 19			
10:00AM	Jul NAHB housing market indx	80	82	81
Tuesday, Jul 20				
8:30AM	Jun Build permits: change mm (%)	-5.1		-2.9
8:30AM	Jun Housing starts number mm (ml)	1.643	1.590	1.572
8:30AM	Jun Building permits: number (ml)	1.598	1.700	1.683
8:30AM	Jun House starts mm: change (%)	6.3		2.1
Wednesday, Jul 21				
7:00AM	w/e MBA Purchase Index	255.8		273.3
7:00AM	w/e MBA Refi Index	3267.6		3361.5
1:00PM	20yr Treasury Auction			
Thursday, Jul 22				

Event Importance:

No Stars = Insignificant

☆ Low

★ Moderate

mportant

Yery Important

© 2024 MBS Live, LLC. - This newsletter is a service of MarketNewsletters.com.

8:30AM w/e Jobless Claims (k) 419 375 368 10:00AM Jun Existing home sales (ml) 5.86 5.90 5.78 10:00AM Jun Exist. home sales % chg (%) +1.4 -1.2 10:00AM Jun Leading index chg mm (%) +0.7 0.9 1.2 Friday, Jul 23 9:45AM Jul Markit Composite PMI 59.7 63.7 9:45AM Jul Markit Services PMI 59.8 64.8 64.6 9:45AM Jul Markit Manuf. PMI 63.1 62.0 62.1 Monday, Jul 26 10:00AM Jun New Home Sales (ml) 0.676 0.800 0.724 10:00AM Jun New Home Sales (%) 60 0.00 0.724 10:00AM Jun New Home Sales (%) 60 0.00 0.724 10:00AM Jun Durable goods (%) 0.8 2.1 3.2 9:00AM May Monthly Home Price yy (%) 18.0 15.7 9:00AM May Monthly Home Price mm (%) 1.7 1.8 9:00AM May CaseShiller 20 yy (%) 17.0 16.4 14.9 1	Date	Event	Actual	Forecast	Prior
10:00AM Jun Exist. home sales % chg (%)	8:30AM	w/e Jobless Claims (k)	419	375	368
10:00AM Jun Leading index chg mm (%) +0.7 0.9 1.2	10:00AM	Jun Existing home sales (ml)	5.86	5.90	5.78
Friday, Jul 23 9:45AM Jul Markit Composite PMI 59.7 63.7 9:45AM Jul Markit Services PMI 59.8 64.8 64.6 9:45AM Jul Markit Manuf. PMI 63.1 62.0 62.1 Monday, Jul 26 10:00AM Jun New Home Sales (ml) 0.676 0.800 0.724 10:00AM Jun New Home Sales (%) (%) -6.6 3.0 -5.9 1:00PM 2-Yr Note Auction (bl) 60 -5.9 1:00PM 2-Yr Note Auction (bl) 60 -5.9 8:30AM Jun Durable goods (%) 0.8 2.1 3.2 9:00AM May Monthly Home Price yy (%) 18.0 15.7 9:00AM May Monthly Home Price mm (%) 1.7 1.8 9:00AM May CaseShiller 20 yy (%) 17.0 16.4 14.9 9:00AM May CaseShiller 20 yy (%) 17.0 16.4 14.9 9:00AM May CaseShiller 20 yy (%) 17.0 16.4 14.9 1:00PM 5-Yr Note Auction (bl) 61 251.7	10:00AM	Jun Exist. home sales % chg (%)	+1.4		-1.2
9:45AM Jul Markit Composite PMI 59.7 63.7 9:45AM Jul Markit Services PMI 59.8 64.8 64.6 9:45AM Jul Markit Manuf. PMI 63.1 62.0 62.1 Monday, Jul 26 10:00AM Jun New Home Sales (ml) 0.676 0.800 0.724 10:00AM Jun New Home Sales (%) (%) -6.6 3.0 -5.9 1:00PM 2-Yr Note Auction (bl) 60 -5.9 1:00PM 2-Yr Note Auction (bl) 60 -5.9 8:30AM Jun Durable goods (%) 0.8 2.1 3.2 9:00AM May Monthly Home Price yy (%) 18.0 15.7 9:00AM May Monthly Home Price mm (%) 1.7 1.8 9:00AM May CaseShiller 20 yy (%) 17.0 16.4 14.9 10:00AM Jul Consumer confidence 129.1 123.9 127.3 1:00PM 5-Yr Note Auction (bl) 61 3570.4 3267.6 2:00PM N/A FOMC rate decision (%) 0.000 - 0.250 0.125 <td>10:00AM</td> <td>Jun Leading index chg mm (%)</td> <td>+0.7</td> <td>0.9</td> <td>1.2</td>	10:00AM	Jun Leading index chg mm (%)	+0.7	0.9	1.2
9:45AM Jul Markit Services PMI 59.8 64.8 64.6 9:45AM Jul Markit Manuf. PMI 63.1 62.0 62.1 Monday, Jul 26 10:00AM Jun New Home Sales (ml) 0.676 0.800 0.724 10:00AM Jun New Home Sales (%) (%) -6.6 3.0 -5.9 1:00PM 2-Yr Note Auction (bl) 60	Friday, Ju	123			
9:45AM Jul Markit Manuf. PMI 63.1 62.0 62.1 Monday, Jul 26 10:00AM Jun New Home Sales (ml) 0.676 0.800 0.724 10:00AM Jun New Home Sales (%) (%) -6.6 3.0 -5.9 1:00PM 2-Yr Note Auction (bl) 60 -5.9 Tuesday, Jul 27 8:30AM Jun Durable goods (%) 0.8 2.1 3.2 9:00AM May Monthly Home Price yy (%) 18.0 15.7 9:00AM May Monthly Home Price mm (%) 1.7 1.8 9:00AM May CaseShiller 20 yy (%) 17.0 16.4 14.9 10:00AM Jul Consumer confidence 129.1 123.9 127.3 1:00PM 5-Yr Note Auction (bl) 61	9:45AM	Jul Markit Composite PMI	59.7		63.7
Monday, Jul 26 10:00AM Jun New Home Sales (ml) 0.676 0.800 0.724 10:00AM Jun New Home Sales (%) (%) -6.6 3.0 -5.9 1:00PM 2-Yr Note Auction (bl) 60	9:45AM	Jul Markit Services PMI	59.8	64.8	64.6
10:00AM Jun New Home Sales (ml) 0.676 0.800 0.724 10:00AM Jun New Home Sales (%) (%) -6.6 3.0 -5.9 1:00PM 2-Yr Note Auction (bl) 60	9:45AM	Jul Markit Manuf. PMI	63.1	62.0	62.1
10:00AM Jun New Home Sales (%) (%) -6.6 3.0 -5.9 1:00PM 2-Yr Note Auction (bl) 60 Tuesday, Jul 27 8:30AM Jun Durable goods (%) 0.8 2.1 3.2 9:00AM May Monthly Home Price yy (%) 18.0 15.7 9:00AM May Monthly Home Price mm (%) 1.7 1.8 9:00AM May CaseShiller 20 yy (%) 17.0 16.4 14.9 10:00AM Jul Consumer confidence 129.1 123.9 127.3 1:00PM 5-Yr Note Auction (bl) 61 61 Wednesday, Jul 28 7:00AM w/e MBA Purchase Index 251.7 255.8 7:00AM w/e MBA Refi Index 3570.4 3267.6 2:00PM N/A FOMC rate decision (%) 0.000 - 0.250 0.125 0.125 Thursday, Jul 29 8:30AM Q2 GDP Advance (%) 6.5 8.5 6.4 10:00AM Jun Pending Sales Index 112.8 114.7 10:00AM Jun Pending Home Sales (%) -1.9 0.3 8.0 1:00PM <td>Monday, .</td> <td>Jul 26</td> <td></td> <td></td> <td></td>	Monday, .	Jul 26			
1:00PM 2-Yr Note Auction (bl) 60 Tuesday, Jul 27 8:30AM Jun Durable goods (%) 0.8 2.1 3.2 9:00AM May Monthly Home Price yy (%) 18.0 15.7 9:00AM May Monthly Home Price mm (%) 1.7 1.8 9:00AM May CaseShiller 20 yy (%) 17.0 16.4 14.9 10:00AM Jul Consumer confidence 129.1 123.9 127.3 1:00PM 5-Yr Note Auction (bl) 61 Wednesday, Jul 28 7:00AM w/e MBA Purchase Index 251.7 255.8 7:00AM w/e MBA Refi Index 3570.4 3267.6 2:00PM N/A FOMC rate decision (%) 0.000 - 0.250 0.125 0.125 Thursday, Jul 29 8:30AM Q2 GDP Advance (%) 6.5 8.5 6.4 10:00AM Jun Pending Sales Index 112.8 114.7 10:00AM Jun Pending Home Sales (%) -1.9 0.3 8.0 1:00PM 7-Yr Note Auction (bl) 62 Friday, Jul 30 8:30AM	10:00AM	Jun New Home Sales (ml)	0.676	0.800	0.724
Tuesday, Jul 27 8:30AM Jun Durable goods (%) 0.8 2.1 3.2 9:00AM May Monthly Home Price yy (%) 18.0 15.7 9:00AM May Monthly Home Price mm (%) 1.7 1.8 9:00AM May CaseShiller 20 yy (%) 17.0 16.4 14.9 10:00AM Jul Consumer confidence 129.1 123.9 127.3 1:00PM 5-Yr Note Auction (bl) 61 61 Wednesday, Jul 28 7:00AM w/e MBA Purchase Index 251.7 255.8 7:00AM w/e MBA Refi Index 3570.4 3267.6 2:00PM N/A FOMC rate decision (%) 0.000 - 0.250 0.125 0.125 Thursday, Jul 29 8:30AM Q2 GDP Advance (%) 6.5 8.5 6.4 10:00AM Jun Pending Sales Index 112.8 114.7 10:00AM Jun Pending Home Sales (%) -1.9 0.3 8.0 1:00PM 7-Yr Note Auction (bl) 62 Friday, Jul 30 8:30AM Jun Core PCE Inflation (y/y) (%) 3.5 3.	10:00AM	Jun New Home Sales (%) (%)	-6.6	3.0	-5.9
8:30AM Jun Durable goods (%) 0.8 2.1 3.2 9:00AM May Monthly Home Price yy (%) 18.0 15.7 9:00AM May Monthly Home Price mm (%) 1.7 1.8 9:00AM May CaseShiller 20 yy (%) 17.0 16.4 14.9 10:00AM Jul Consumer confidence 129.1 123.9 127.3 1:00PM 5-Yr Note Auction (bl) 61 61 Wednesday, Jul 28 7:00AM w/e MBA Purchase Index 251.7 255.8 7:00AM w/e MBA Refi Index 3570.4 3267.6 2:00PM N/A FOMC rate decision (%) 0.000 - 0.250 0.125 0.125 Thursday, Jul 29 8:30AM Q2 GDP Advance (%) 6.5 8.5 6.4 10:00AM Jun Pending Sales Index 112.8 114.7 10:00AM Jun Pending Home Sales (%) -1.9 0.3 8.0 1:00PM 7-Yr Note Auction (bl) 62 17.0 17.0 17.0 17.0 17.0 17.0 17.0 17.0 17.0 17.0 17.0 17.0	1:00PM	2-Yr Note Auction (bl)	60		
9:00AM May Monthly Home Price yy (%) 9:00AM May Monthly Home Price mm (%) 9:00AM May Monthly Home Price mm (%) 1.7 1.8 9:00AM May CaseShiller 20 yy (%) 17.0 16.4 14.9 10:00AM Jul Consumer confidence 129.1 123.9 127.3 1:00PM 5-Yr Note Auction (bl) 61 Wednesday, Jul 28 7:00AM w/e MBA Purchase Index 7:00AM w/e MBA Refi Index 3570.4 2:00PM N/A FOMC rate decision (%) 0.000 - 0.250 0.125 0.125 Thursday, Jul 29 8:30AM Q2 GDP Advance (%) 6.5 8.5 6.4 10:00AM Jun Pending Sales Index 112.8 114.7 10:00AM Jun Pending Home Sales (%) 1:00PM 7-Yr Note Auction (bl) 62 Friday, Jul 30 8:30AM Jun Core PCE Inflation (y/y) (%) 3.5 3.7 3.4 9:45AM Jul Chicago PMI	Tuesday, .	Jul 27			
9:00AM May Monthly Home Price mm (%) 1.7 1.8 9:00AM May CaseShiller 20 yy (%) 17.0 16.4 14.9 10:00AM Jul Consumer confidence 129.1 123.9 127.3 1:00PM 5-Yr Note Auction (bl) 61 Wednesday, Jul 28 7:00AM w/e MBA Purchase Index 251.7 255.8 7:00AM w/e MBA Refi Index 3570.4 3267.6 2:00PM N/A FOMC rate decision (%) 0.000 - 0.250 0.125 0.125 Thursday, Jul 29 8:30AM Q2 GDP Advance (%) 6.5 8.5 6.4 10:00AM Jun Pending Sales Index 112.8 114.7 10:00AM Jun Pending Home Sales (%) -1.9 0.3 8.0 1:00PM 7-Yr Note Auction (bl) 62 Friday, Jul 30 8:30AM Jun Core PCE Inflation (y/y) (%) 3.5 3.7 3.4 9:45AM Jul Chicago PMI 73.4 64.6 66.1	8:30AM	Jun Durable goods (%)	0.8	2.1	3.2
9:00AM May CaseShiller 20 yy (%) 17.0 16.4 14.9 10:00AM Jul Consumer confidence 129.1 123.9 127.3 1:00PM 5-Yr Note Auction (bl) 61 Wednesday, Jul 28 7:00AM w/e MBA Purchase Index 251.7 255.8 7:00AM w/e MBA Refi Index 3570.4 3267.6 2:00PM N/A FOMC rate decision (%) 0.000 - 0.250 0.125 0.125 Thursday, Jul 29 8:30AM Q2 GDP Advance (%) 6.5 8.5 6.4 10:00AM Jun Pending Sales Index 112.8 114.7 10:00AM Jun Pending Home Sales (%) -1.9 0.3 8.0 1:00PM 7-Yr Note Auction (bl) 62 Friday, Jul 30 8:30AM Jun Core PCE Inflation (y/y) (%) 3.5 3.7 3.4 9:45AM Jul Chicago PMI 73.4 64.6 66.1	9:00AM	May Monthly Home Price yy (%)	18.0		15.7
10:00AM Jul Consumer confidence 129.1 123.9 127.3 1:00PM 5-Yr Note Auction (bl) 61 Wednesday, Jul 28 7:00AM w/e MBA Purchase Index 251.7 255.8 7:00AM w/e MBA Refi Index 3570.4 3267.6 2:00PM N/A FOMC rate decision (%) 0.000 - 0.250 0.125 0.125 Thursday, Jul 29 8:30AM Q2 GDP Advance (%) 6.5 8.5 6.4 10:00AM Jun Pending Sales Index 112.8 114.7 10:00AM Jun Pending Home Sales (%) -1.9 0.3 8.0 1:00PM 7-Yr Note Auction (bl) 62 Friday, Jul 30 8:30AM Jun Core PCE Inflation (y/y) (%) 3.5 3.7 3.4 9:45AM Jul Chicago PMI 73.4 64.6 66.1	9:00AM	May Monthly Home Price mm (%)	1.7		1.8
1:00PM 5-Yr Note Auction (bl) 61 Wednesday, Jul 28 7:00AM w/e MBA Purchase Index 251.7 255.8 7:00AM w/e MBA Refi Index 3570.4 3267.6 2:00PM N/A FOMC rate decision (%) 0.000 - 0.250 0.125 0.125 Thursday, Jul 29 8:30AM Q2 GDP Advance (%) 6.5 8.5 6.4 10:00AM Jun Pending Sales Index 112.8 114.7 10:00AM Jun Pending Home Sales (%) -1.9 0.3 8.0 1:00PM 7-Yr Note Auction (bl) 62 Friday, Jul 30 8:30AM Jun Core PCE Inflation (y/y) (%) 3.5 3.7 3.4 9:45AM Jul Chicago PMI 73.4 64.6 66.1	9:00AM	May CaseShiller 20 yy (%)	17.0	16.4	14.9
Wednesday, Jul 28 7:00AM w/e MBA Purchase Index 251.7 255.8 7:00AM w/e MBA Refi Index 3570.4 3267.6 2:00PM N/A FOMC rate decision (%) 0.000 - 0.250 0.125 0.125 Thursday, Jul 29 8:30AM Q2 GDP Advance (%) 6.5 8.5 6.4 10:00AM Jun Pending Sales Index 112.8 114.7 10:00AM Jun Pending Home Sales (%) -1.9 0.3 8.0 1:00PM 7-Yr Note Auction (bl) 62 Friday, Jul 30 8:30AM Jun Core PCE Inflation (y/y) (%) 3.5 3.7 3.4 9:45AM Jul Chicago PMI 73.4 64.6 66.1	10:00AM	Jul Consumer confidence	129.1	123.9	127.3
7:00AM w/e MBA Purchase Index 251.7 255.8 7:00AM w/e MBA Refi Index 3570.4 3267.6 2:00PM N/A FOMC rate decision (%) 0.000 - 0.250 0.125 0.125 Thursday, Jul 29 8:30AM Q2 GDP Advance (%) 6.5 8.5 6.4 10:00AM Jun Pending Sales Index 112.8 114.7 10:00AM Jun Pending Home Sales (%) -1.9 0.3 8.0 1:00PM 7-Yr Note Auction (bl) 62 Friday, Jul 30 8:30AM Jun Core PCE Inflation (y/y) (%) 3.5 3.7 3.4 9:45AM Jul Chicago PMI 73.4 64.6 66.1	1:00PM	5-Yr Note Auction (bl)	61		
7:00AM w/e MBA Refi Index 3570.4 3267.6 2:00PM N/A FOMC rate decision (%) 0.000 - 0.250 0.125 0.125 Thursday, Jul 29 8:30AM Q2 GDP Advance (%) 6.5 8.5 6.4 10:00AM Jun Pending Sales Index 112.8 114.7 10:00AM Jun Pending Home Sales (%) -1.9 0.3 8.0 1:00PM 7-Yr Note Auction (bl) 62 Friday, Jul 30 8:30AM Jun Core PCE Inflation (y/y) (%) 3.5 3.7 3.4 9:45AM Jul Chicago PMI 73.4 64.6 66.1	Wednesd	ay, Jul 28			
2:00PM N/A FOMC rate decision (%) 0.000 - 0.250 0.125 0.125 Thursday, Jul 29 8:30AM Q2 GDP Advance (%) 6.5 8.5 6.4 10:00AM Jun Pending Sales Index 112.8 114.7 10:00AM Jun Pending Home Sales (%) -1.9 0.3 8.0 1:00PM 7-Yr Note Auction (bl) 62	7:00AM	w/e MBA Purchase Index	251.7		255.8
Thursday, Jul 29 8:30AM Q2 GDP Advance (%) 6.5 8.5 6.4 10:00AM Jun Pending Sales Index 112.8 114.7 10:00AM Jun Pending Home Sales (%) -1.9 0.3 8.0 1:00PM 7-Yr Note Auction (bl) 62 Friday, Jul 30 8:30AM Jun Core PCE Inflation (y/y) (%) 3.5 3.7 3.4 9:45AM Jul Chicago PMI 73.4 64.6 66.1	7:00AM	w/e MBA Refi Index	3570.4		3267.6
8:30AM Q2 GDP Advance (%) 6.5 8.5 6.4 10:00AM Jun Pending Sales Index 112.8 114.7 10:00AM Jun Pending Home Sales (%) 1:00PM 7-Yr Note Auction (bl) 62 Friday, Jul 30 8:30AM Jun Core PCE Inflation (y/y) (%) 3.5 3.7 3.4 9:45AM Jul Chicago PMI 73.4 64.6 66.1	2:00PM	N/A FOMC rate decision (%)	0.000 - 0.250	0.125	0.125
10:00AM Jun Pending Sales Index 112.8 114.7 10:00AM Jun Pending Home Sales (%) -1.9 0.3 8.0 1:00PM 7-Yr Note Auction (bl) 62 Friday, Jul 30 8:30AM Jun Core PCE Inflation (y/y) (%) 3.5 3.7 3.4 9:45AM Jul Chicago PMI 73.4 64.6 66.1	Thursday	Jul 29			
10:00AM Jun Pending Home Sales (%) -1.9 0.3 8.0 1:00PM 7-Yr Note Auction (bl) 62 Friday, Jul 30 8:30AM Jun Core PCE Inflation (y/y) (%) 3.5 3.7 3.4 9:45AM Jul Chicago PMI 73.4 64.6 66.1	8:30AM	Q2 GDP Advance (%)	6.5	8.5	6.4
1:00PM 7-Yr Note Auction (bl) 62 Friday, Jul 30 8:30AM Jun Core PCE Inflation (y/y) (%) 3.5 3.7 3.4 9:45AM Jul Chicago PMI 73.4 64.6 66.1	10:00AM	Jun Pending Sales Index	112.8		114.7
Friday, Jul 30 8:30AM Jun Core PCE Inflation (y/y) (%) 3.5 3.7 3.4 9:45AM Jul Chicago PMI 73.4 64.6 66.1	10:00AM	Jun Pending Home Sales (%)	-1.9	0.3	8.0
8:30AM Jun Core PCE Inflation (y/y) (%) 3.5 3.7 3.4 9:45AM Jul Chicago PMI 73.4 64.6 66.1	1:00PM	7-Yr Note Auction (bl)	62		
9:45AM Jul Chicago PMI 73.4 64.6 66.1	Friday, Jul 30				
	8:30AM	Jun Core PCE Inflation (y/y) (%)	3.5	3.7	3.4
10:00AM Jul Consumer Sentiment (ip) 81.2 80.8 80.8	9:45AM	Jul Chicago PMI	73.4	64.6	66.1
	10:00AM	Jul Consumer Sentiment (ip)	81.2	80.8	80.8

Expert Advice | Exceptional Service | Flawless Execution

With 27+ years of expertise in mortgage banking you can be confident in my knowledge and abilities to deliver a seamless loan transaction while providing personalized service.

Rich E. Blanchard



© 2024 MBS Live, LLC. - This newsletter is a service of MarketNewsletters.com.