## Mortgage Market Update



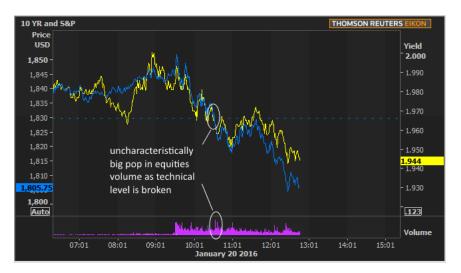
### **Rich E. Blanchard** Managing Director, RICH Home Loans LLC

NMLS: 492461 1550 Wewatta St., 2nd Floor Denver, CO 80202

# **UPDATE:** Lowest S&P in Nearly 2 years. **Bonds Like It**

The trend is our friend until it's not our friend, and there's an increasingly high burden of proof on the stock sell-off to arrest its fall. In other words, stock selling is becoming the baseline rather than a temporary "beginning of the year" anomaly. As such, bond markets are looking less and less freaked out by every little attempt to bounce on the part of equities markets.

Today's additional strength came courtesy of technical break in S&P futures (1830 in futures, and roughly 1838 in the actual cash S&P index). This now becomes and important ceiling for stocks. As you can see, they already attempted to break it just after 11:30. Bounds were following, but both bounced after stocks failed to break back above the inflection point.



10yr yr yields are up just a tad since I snapped this chart, but still down 10.5bps on the day at 1.951. Fannie 3.0s are up 18 ticks at 101-21. In terms of outright levels, the intraday lows in the S&P were the lowest since Feb 2014, and current levels would make for the lowest close since April 2014.

Office: 720.619.9900 Mobile: 303.328.7047 Fax: 214.975.2874 richblanchard@richhomeloans.com View My Website

### MBS & Treasury Market Data

	Price / Yield	Change
MBS UMBS 6.0	100.40	-0.15
MBS GNMA 6.0	100.78	+0.04
10 YR Treasury	4.4223	+0.0454
30 YR Treasury	4.5610	+0.0549
Pricing as of: 5/17 5:59PM EST		

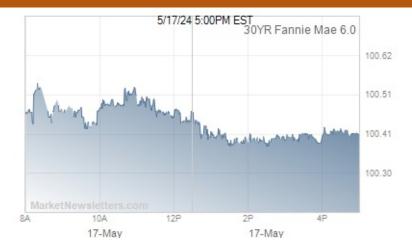
### **Average Mortgage Rates**

	Rate	Change	Points
Mortgage News	Daily		
30 Yr. Fixed	7.09%	+0.07	0.00
15 Yr. Fixed	6.56%	+0.03	0.00
30 Yr. FHA	6.62%	+0.07	0.00
30 Yr. Jumbo	7.35%	+0.04	0.00
5/1 ARM	7.30%	+0.06	0.00
Freddie Mac			
30 Yr. Fixed	7.02%	-0.42	0.00
15 Yr. Fixed	6.28%	-0.48	0.00
Mortgage Banke	rs Assoc.		
30 Yr. Fixed	7.08%	-0.10	0.63
15 Yr. Fixed	6.61%	+0.01	0.65
30 Yr. FHA	6.89%	-0.03	0.94
30 Yr. Jumbo	7.22%	-0.09	0.58
5/1 ARM	6.56%	-0.04	0.66
Rates as of: 5/17			

© 2024 MBS Live, LLC. - This mortgage market update is a service of MarketNewsletters.com and MBS Live.

The interest rates provided in this newsletter are national averages from independent data sources. Rate/APR terms may differ from those listed above based on the creditworthiness of the borrower. All information provided "as is" for informational purposes only, not intended for trading purposes or financial advice.

## Mortgage Market Update

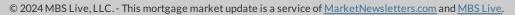


Subscribe to my newsletter online at: http://housingnewsletters.com/richhomeloans

# Expert Advice | Exceptional Service | Flawless Execution

With 27+ years of expertise in mortgage banking you can be confident in my knowledge and abilities to deliver a seamless loan transaction while providing personalized service.

**Rich E. Blanchard** 



The interest rates provided in this newsletter are national averages from independent data sources. Rate/APR terms may differ from those listed above based on the creditworthiness of the borrower. All information provided "as is" for informational purposes only, not intended for trading purposes or financial advice.