

Jason R. Richardson
Regional Branch Manager, City First Mortgage
NMLS #256859
27413 Tourney Road Suite #160 Valencia, California 91355

Office: (888) 774-3856 jason.richardson@city1st.com View My Website

# If The Fed Didn't Hike, Why Did Mortgage Rates Hit Long Term Highs?

This week's main event was the scheduled policy announcement from the Fed. As was the case two meetings ago, the Fed opted to hold its policy rate unchanged, but almost every other interest rate in the US moved sharply higher.

This counterintuitive movement is fairly common when it comes to the 8 Fed meetings each year. Rates have fallen on several occasions when the Fed hiked throughout this rate hike cycle. There are several reasons this can happen. Some are complicated, but two of the simplest reasons are all we need this time around.

First off, the Fed only has 8 scheduled opportunities to update rates every year while the bond market has thousands of opportunities every day. Because of that, a Fed rate hike is often just a lagging development that the market has already priced in. The Fed actually tries to avoid surprising the market when it comes to hikes/cuts. Via speeches and press conferences, it effectively preps the market for potential changes.

The market can trade these expectations in a variety of ways. The most direct is via Fed Funds Futures, which give traders a way to bet on the level of the Fed Funds Rate on any given month well into the future. Traders haven't budged in their expectation of this week's meeting resulting in a 5.375% Fed Funds Rate for months!

### National Average Mortgage Rates



|                     | Rate  | Change | <b>Points</b> |  |
|---------------------|-------|--------|---------------|--|
| Mortgage News Daily |       |        |               |  |
| 30 Yr. Fixed        | 7.11% | -0.01  | 0.00          |  |
| 15 Yr. Fixed        | 6.61% | -0.01  | 0.00          |  |
| 30 Yr. FHA          | 6.58% | -0.01  | 0.00          |  |
| 30 Yr. Jumbo        | 7.37% | 0.00   | 0.00          |  |
| 5/1 ARM             | 7.29% | -0.01  | 0.00          |  |
| Freddie Mac         |       |        |               |  |
| 30 Yr. Fixed        | 7.09% | -0.35  | 0.00          |  |
| 15 Yr. Fixed        | 6.38% | -0.38  | 0.00          |  |
| Rates as of: 5/14   |       |        |               |  |

#### Market Data

|                | Price / Yield | Change  |
|----------------|---------------|---------|
| MBS UMBS 6.0   | 100.46        | +0.08   |
| MBS GNMA 6.0   | 101.15        | -0.09   |
| 10 YR Treasury | 4.4159        | -0.0225 |
| 30 YR Treasury | 4.5725        | -0.0125 |

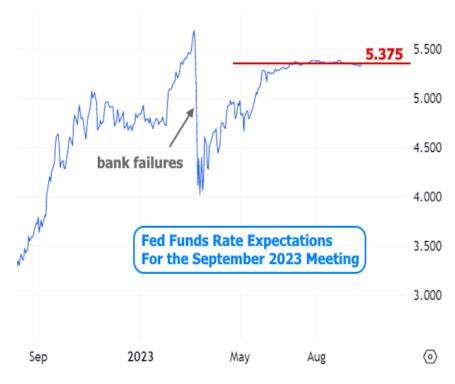
Pricing as of: 5/15 8:16AM EST

## **Recent Housing Data**

|                     |        | Value | Change  |
|---------------------|--------|-------|---------|
| Mortgage Apps       | Apr 24 | 196.7 | -2.67%  |
| Building Permits    | Mar    | 1.46M | -3.95%  |
| Housing Starts      | Mar    | 1.32M | -13.15% |
| New Home Sales      | Mar    | 693K  | +4.68%  |
| Pending Home Sales  | Feb    | 75.6  | +1.75%  |
| Existing Home Sales | Feb    | 3.97M | -0.75%  |
| Builder Confidence  | Mar    | 51    | +6.25%  |

© 2024 MBS Live, LLC. - This newsletter is a service of MarketNewsletters.com.

The interest rates provided in this newsletter are national averages from independent data sources. Rate/APR terms may differ from those listed above based on the creditworthiness of the borrower. All information provided "as is" for informational purposes only, not intended for trading purposes or financial advice.



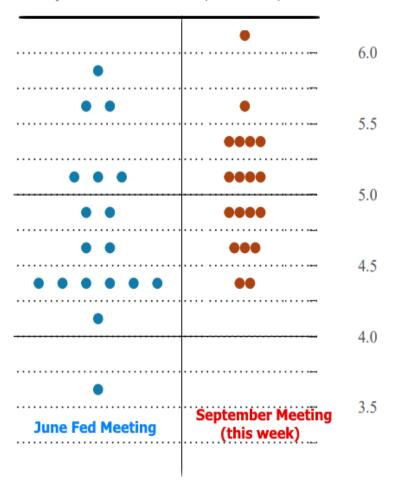
In other words, when the Fed held rates steady this week, it wasn't a surprise to anyone and the market was already priced for it. We can thus rule out the rate decision as the catalyst for the mortgage rate volatility and look elsewhere. We won't need to look far.

On 4 out of the 8 Fed announcements per year, and at the exact same moment as the Fed Funds Rate decision, the Fed also releases a "summary of economic projections." Among these forecasts is a dot plot showing where each Fed member sees the Fed Funds Rate at the end of the next few years. These so-called "dots" have become a big deal for financial markets despite Fed Chair Powell's requests to avoid reading too much into them.

The market doesn't care about the dots due to some amazing track record of accuracy from the Fed. Rather, they simply offer a very detailed update as to how the Fed's decision-making process is evolving when it comes to future rate hikes/cuts. If the average Fed member expected rates to be almost 1% lower by the end of 2024 and now only sees them being 0.25% lower, that would tell the market a lot about the Fed's intention to keep rates higher for longer, all other things being equal.

That is exactly what happened.

## Anticipated Fed Funds Rate, Year-End, 2024



Markets expected the dots to rise, but not by this much. Neither stocks nor bonds (aka rates) were happy about it.

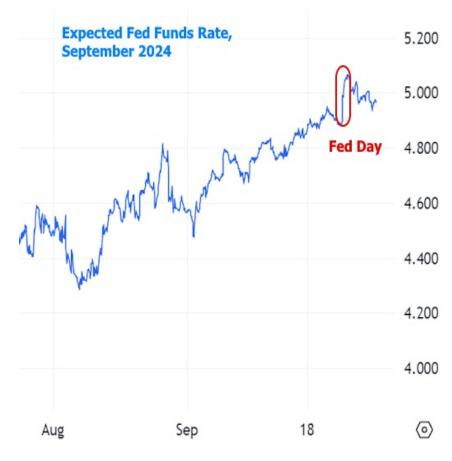


© 2024 MBS Live, LLC. - This newsletter is a service of MarketNewsletters.com.

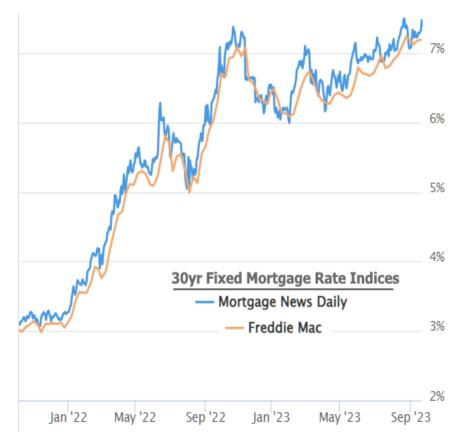
The interest rates provided in this newsletter are national averages from independent data sources. Rate/APR terms may differ from those listed above based on the creditworthiness of the borrower. All information provided "as is" for informational purposes only, not intended for trading purposes or financial advice.

Read or subscribe to my newsletter online at: <a href="http://housingnewsletters.com/richardsonlending">http://housingnewsletters.com/richardsonlending</a>

Traders had already been pricing in a "higher for longer" path for the Fed Funds rate based on recent economic data. In the bigger picture, this week's revelation didn't materially alter the trend in those expectations, but it did give them a noticeable bump. Here's how the market's outlook for the Fed Funds Rate in September 2024 has been evolving.



The "bump" just happened to hit when rates were already near long-term highs. The average 30yr fixed rate didn't technically break above the highest level seen last month, but it came within 0.01% based on the more timely data from Mortgage News Daily. We expect Freddie's weekly numbers will challenge multi-decade highs next week.



Why is all this happening? In a nutshell, the Fed Funds Rate is a blunt instrument tasked with fighting inflation. Inflation has been coming down, but it's still high and a bit of a rebound can't be ruled out due to things like higher fuel prices, auto worker strikes, and an adjustment in the way certain health care costs are calculated. In addition, the Fed is not yet seeing the type of downturn in economic data that would suggest impending disinflation.

That last point is a matter of debate as some critics say the Fed has already done enough and simply needs to give their policy more time to have an impact. The Fed admits that this economic cycle is different than past cycles and that there's no way to know with certainty when it's time for a friendly shift.

Regardless of who's right about the timing of a policy shift and whether enough has already been done, most can agree that it will be economic data that serves as the trigger for a change. Not just any economic data will do. The Fed and the market are both focused on several of the highest impact reports. Most of them will be released on the first week of October. If they take a turn for the worse, rates would likely recover. If they continue to surprise to the upside, so will rates, unfortunately.

Subscribe to my newsletter online at: http://housingnewsletters.com/richardsonlending

#### Recent Economic Data

| Date            | Event                             | Actual | Forecast | Prior  |
|-----------------|-----------------------------------|--------|----------|--------|
| Monday, Sep 18  |                                   |        |          |        |
| 10:00AM         | Sep NAHB housing market indx      | 45     | 50       | 50     |
| Tuesday, Sep 19 |                                   |        |          |        |
| 8:30AM          | Aug Housing starts number mm (ml) | 1.283M | 1.44M    | 1.452M |
| 8:30AM          | Aug Building permits: number (ml) | 1.543M | 1.443M   | 1.443M |

#### **Event Importance:**

© 2024 MBS Live, LLC. - This newsletter is a service of MarketNewsletters.com.

The interest rates provided in this newsletter are national averages from independent data sources. Rate/APR terms may differ from those listed above based on the creditworthiness of the borrower. All information provided "as is" for informational purposes only, not intended for trading purposes or financial advice.

| Date       | Event                                   | Actual   | Forecast | Prior  |
|------------|---|----------|----------|--------|
| Wednesda   | ay, Sep 20                              | <u>'</u> |          |        |
| 7:00AM     | Sep/15 MBA Purchase Index               | 147      |          | 143.7  |
| 7:00AM     | Sep/15 MBA Refi Index                   | 415.4    |          | 367    |
| 2:00PM     | Fed Interest Rate Decision              | 5.5%     | 5.5%     | 5.5%   |
| 2:00PM     | FOMC Economic Projections               |          |          |        |
| 2:30PM     | Powell Press Conference                 |          |          |        |
| Thursday,  | Sep 21                                  |          |          |        |
| 8:30AM     | Sep/16 Jobless Claims (k)               | 201K     | 225K     | 220K   |
| 8:30AM     | Sep Philly Fed Business Index           | -13.5    | -0.7     | 12     |
| 8:30AM     | Sep Philly Fed Prices Paid              | 25.7     |          | 20.8   |
| 10:00AM    | Aug Exist. home sales % chg (%)         | -0.7%    |          | -2.2%  |
| 10:00AM    | Aug Existing home sales (ml)            | 4.04M    | 4.1M     | 4.07M  |
| Friday, Se | p 22                                    |          |          |        |
| 9:45AM     | Sep S&P Global Services PMI             | 50.2     | 50.6     | 50.5   |
| 9:45AM     | Sep S&P Global Manuf. PMI               | 48.9     | 48       | 47.9   |
| Tuesday, S | Sep 26                                  | <u>'</u> |          |        |
| 9:00AM     | Jul FHFA Home Prices y/y (%)            | 4.6%     |          | 3.1%   |
| 9:00AM     | Jul Case Shiller Home Prices-20 y/y (%) | 0.1%     | -0.3%    | -1.2%  |
| 10:00AM    | Aug New Home Sales (ml)                 | 0.675M   | 0.7M     | 0.714M |
| Wednesda   | ay, Sep 27                              | -        |          |        |
| 7:00AM     | Sep/22 MBA Refi Index                   | 411.7    |          | 415.4  |
| 7:00AM     | Sep/22 MBA Purchase Index               | 144.8    |          | 147    |
| 8:30AM     | Aug Durable goods (%)                   | 0.2%     | -0.5%    | -5.2%  |
| Thursday,  | Sep 28                                  | <u>'</u> |          |        |
| 8:30AM     | Sep/23 Jobless Claims (k)               | 204K     | 215K     | 201K   |
|            | Q2 GDP sales Final (%)                  | 2.1%     | 2.2%     | 4.2%   |
| Friday, Se | p 29                                    |          |          |        |
| 8:30AM     | Aug Core PCE Inflation (y/y) (%)        | 3.9%     | 3.9%     | 4.2%   |
| 8:30AM     | Aug Core PCE (m/m) (%)                  | 0.1%     | 0.2%     | 0.2%   |
|            | Aug Wholesale inventories mm (%)        | -0.1%    |          | -0.2%  |
| 9:45AM     | Sep Chicago PMI                         | 44.1     | 47.6     | 48.7   |
| 10.00ΔΜ    | Sep Consumer Sentiment (ip)             | 68.1     | 67.7     | 69.5   |

 $\ \odot$  2024 MBS Live, LLC. - This newsletter is a service of  $\ \underline{\mathsf{MarketNewsletters.com.}}$ 

The interest rates provided in this newsletter are national averages from independent data sources. Rate/APR terms may differ from those listed above based on the creditworthiness of the borrower. All information provided "as is" for informational purposes only, not intended for trading purposes or financial advice.

## Tech Forward Mortgage Lender, Focused on the Future of Your Business.

Jason R. Richardson and his team at City 1st Mortgage bring decades of mortgage lending experience to a host of today's most convenient technologies. The end result is a pampered mortgage lending experience where exceeding client expectations is the norm. Jason is a second-generation mortgage banker. The Richardson family has been a pillar of the California lending community for over 40 years.

Jason R. Richardson

