

Kevin Litwicki - NMLS # 289959

Sr. Mortgage Advisor, Stampfli Mortgage LLC NMLS # 1598803 303 S. Main Street Verona, WI 53593 Office: 608-572-7522 Fax: 888-988-0013

kevin@stampflimortgage.com

View My Website

Do Interest Rates Really Care About Trump Tweets?

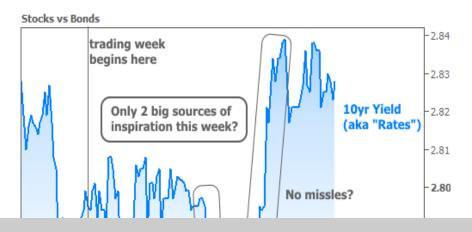
Do the President's tweets really move rates? Of course that's going to depend on what he says, so let's take a look at this week specifically. Tweets relating to missiles, Syria, and Putin played a central role in this week's market movement. At times, they seemed like the only way to explain interest rate volatility seen earlier in the week.

Before we continue, keep in mind that when we discuss "interest rate volatility" here, we do so with a **microscope**. Mortgage rates, especially, have been in a **very narrow** range for several months following the scary spike at the beginning of the year.

The following chart is going to **give away the answers** to today's questions, so allow me to sneak in a few thoughts to preface it before you move on. The top section contains only 10yr Treasury yields--the universal yard-stick for longer-term rates in the US (like mortgages). The encircled portions correspond to Trump's Syria tweets.

If you didn't catch these tweets, the first one was a response to Russia's warning that it would shoot down any missiles fired at Syria. In reference to said missiles, Trump tweeted "Get ready Russia, because they will be coming." To some extent, financial markets saw this increasing the odds of armed conflict with Russia (new military conflicts are typically bad for stocks and good for bonds/rates). The second tweet basically moderated the tone of the first, and was widely credited for sparking the biggest rate spike of the week.

The 2nd and 3rd panes of the chart put the Tweets into context and will be discussed below.



National Average Mortgage Rates



	Rate	Change	Points
Mortgage News I	Daily		
30 Yr. Fixed	7.10%	+0.01	0.00
15 Yr. Fixed	6.57%	+0.01	0.00
30 Yr. FHA	6.64%	+0.02	0.00
30 Yr. Jumbo	7.35%	0.00	0.00
5/1 ARM	7.30%	0.00	0.00
Freddie Mac			
30 Yr. Fixed	7.02%	-0.42	0.00
15 Yr. Fixed	6.28%	-0.48	0.00
Rates as of: 5/20			

Market Data

	Price / Yield	Change
MBS UMBS 6.0	100.35	-0.05
MBS GNMA 6.0	100.73	-0.04
10 YR Treasury	4.4423	-0.0035
30 YR Treasury	4.5845	+0.0005

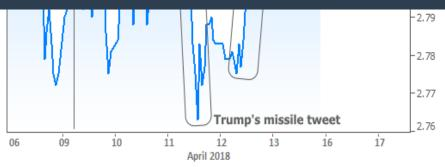
Pricing as of: 5/21 12:54AM EST

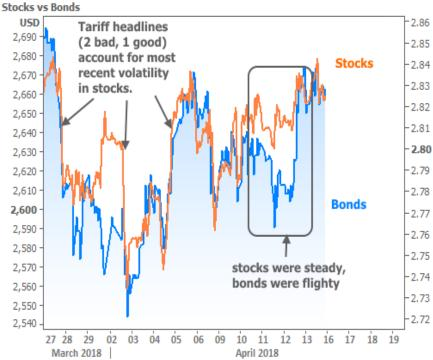
Recent Housing Data

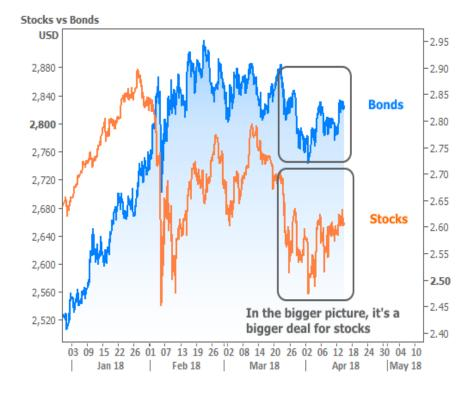
		Value	Change
Mortgage Apps	May 15	198.1	+0.51%
Building Permits	Mar	1.46M	-3.95%
Housing Starts	Mar	1.32M	-13.15%
New Home Sales	Mar	693K	+4.68%
Pending Home Sales	Feb	75.6	+1.75%
Existing Home Sales	Feb	3.97M	-0.75%
Builder Confidence	Mar	51	+6.25%

© 2024 MBS Live, LLC. - This newsletter is a service of MarketNewsletters.com.

The interest rates provided in this newsletter are national averages from independent data sources. Rate/APR terms may differ from those listed above based on the creditworthiness of the borrower. All information provided "as is" for informational purposes only, not intended for trading purposes or financial advice.







 $@\ 2024\,MBS\,Live, LLC.-This \,newsletter\,is\,a\,service\,of\,\underline{MarketNewsletters.com.} \\$

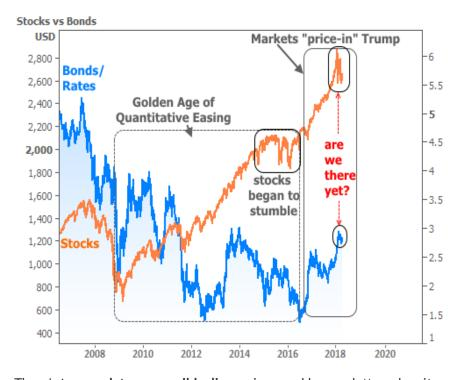
The interest rates provided in this newsletter are national averages from independent data sources. Rate/APR terms may differ from those listed above based on the creditworthiness of the borrower. All information provided "as is" for informational purposes only, not intended for trading purposes or financial advice.

Read or subscribe to my newsletter online at: http://housingnewsletters.com/kevinlitwicki

Long story short, bonds had a more volatile week than stocks on a **relative** basis (i.e. the blue line darts away from the orange line in the middle section of the chart, and then darts right back). That volatility had just as much--**if not more**--to do with this week's Treasury auction process and the unexpected trades stemming from last-minute retirement account funding (due to the tax deadline). The more we zoom out to the bigger picture, the more we see that tariff news trumps Trump's missile-related tweets. But if we keep zooming out, even tariffs can be trumped.

Notice in the bottom section of the previous chart that there's a big spike lower in stocks that wasn't highlighted. That was the most recent 'flash crash,' and it continues to elude convenient explanations based on conventional cause and effect. In other words, there were no obvious reasons, big news headlines, or major economic developments to blame. It just sort of... happened.

Journalists, analysts, and even casual observers don't really like such serendipitous explanations, so you tend to see scapegoats like "high frequency trading" at the scene of flash crashy crimes. But if you're willing to join me in a more philosophical, larger-scale realm of market motivations, consider the following chart:



There's **too much to responsibly discuss** in a weekly newsletter when it comes to this chart, but I can give you the gist. Simply put: times are changing in terms of central banks stimulating financial markets (the QE "golden age" refers to multiple central banks pumping unprecedented amounts of cash into the financial system). On top of that, new fiscal policies are creating moving targets for stocks and rates. All we know is that those targets are higher than they were in the middle of 2017.

As we get closer to those targets (wherever they might be!), bigger bounces like February's flash crash are the moments where **whispers** of "are we there yet" **grow into shouts**. In February, those shouts were fleeting, but investors haven't quite relaxed. They understandably want to see how trade war risks and a hotly-anticipated earnings season play out before forgetting about that inquisitive little outburst and getting back to business.

To whatever extent the crowd calms down (strong earnings and moderation of trade-war/geopolitical risks would help), the implication is that rates and stocks would both be **more likely to continue higher** in coming weeks.

Subscribe to my newsletter online at: http://housingnewsletters.com/kevinlitwicki

© 2024 MBS Live, LLC. - This newsletter is a service of MarketNewsletters.com.

The interest rates provided in this newsletter are national averages from independent data sources. Rate/APR terms may differ from those listed above based on the creditworthiness of the borrower. All information provided "as is" for informational purposes only, not intended for trading purposes or financial advice.

Read or subscribe to my newsletter online at: http://housingnewsletters.com/kevinlitwicki

Recent Economic Data

Date	Event	Actual	Forecast	Prior
Tuesday, A	Apr 10			
8:30AM	Mar Core Producer Prices YY (%)	+2.7	2.6	2.5
8:30AM	Mar Producer Prices (%)	+0.3	0.1	0.2
10:00AM	Feb Wholesale inventories mm (%)	+1.0	0.9	1.1
10:00AM	Feb Wholesale sales mm (%)	+1.0	0.4	-1.1
1:00PM	3-Yr Note Auction (bl)	30		
Wednesda	y, Apr 11			
8:30AM	Mar Core CPI Year/Year (%)	+2.1	2.1	1.8
8:30AM	Mar CPI mm, sa (%)	-0.1	0.0	0.2
1:00PM	10-yr Note Auction (bl)	21		
2:00PM	FOMC Minutes			
Thursday,	Apr 12			
8:30AM	Mar Import prices mm (%)	0.0	0.2	0.4
8:30AM	Mar Export prices mm (%)	+0.3	0.2	0.2
Friday, Ap	r 13			
10:00AM	Apr 5yr Inflation Outlook (%)	2.4		2.5
10:00AM	Apr 1yr Inflation Outlook (%)	+2.7		2.8
10:00AM	Apr Consumer Sentiment	97.8	100.5	101.4
Monday, A	pr 16		,	
8:30AM	Mar Retail Sales (%)	0.6	0.4	-0.1
	Apr NAHB housing market indx	69	70	70
10:00AM	Feb Business Inventories (%)	0.6	0.6	0.6
Tuesday, A	Apr 17			
8:30AM	Mar Building permits: number (ml)	1.354	1.323	1.321
	Mar Build permits: change mm (%)	2.5		-4.1
	Mar Housing starts number mm (ml)	1.319	1.262	1.236
8:30AM	Mar House starts mm: change (%)	1.9		-7.0
9:15AM	Mar Capacity Utilization (%)	78.0	77.9	77.7
9:15AM	Mar Industrial Production (%)	0.5	0.4	0.9
Wednesda	ny, Apr 18			
7:00AM	w/e Mortgage Refinance Index	1149.5		1110.8
7:00AM	w/e MBA Purchase Index	262.4		247.3
Thursday,	Apr 19			
• • •	Apr Philly Fed Business Index	23.2	20.1	22.3
	Mar Leading index chg mm (%)	0.3	0.3	0.6

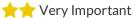
Event Importance:

No Stars = Insignificant

☆ Low

★ Moderate

★★ Important



All Your Mortgage Needs, Professionally Delivered with a Personal Touch

Whether you're a first-time homebuyer hoping to navigate the process of buying a home so that it is a fun and anxiety-free process or a homeowner looking for refinance options that deliver more freedom and flexibility, I can help you analyze your current situation and find money saving options. With expertise in all areas of mortgage and financing, my hope is that once I become your mortgage partner, I'll stay your mortgage partner. With clients from A to Z, files never leave my hands or my desk. From start to finish, every step of the way, my goal is to keep the lines of communication open, provide complete and attentive service, and ensure the most seamless and satisfactory process possible.

Kevin Litwicki - NMLS # 289959

