

Peter Pritchard

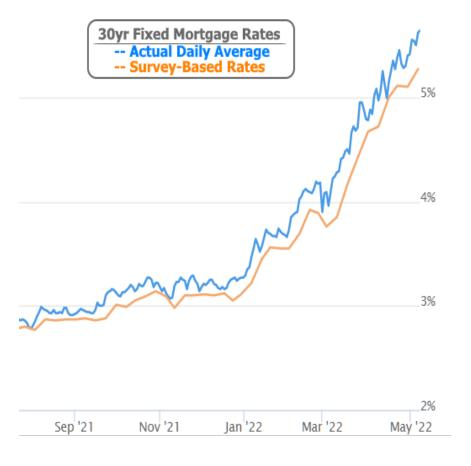
President, Animas Mountain Mortgage Inc. NMLS: 404172 | AMM NMLS: 1742747 | CO: 100009365 1099 Main Avenue, Ste 305 Durango, CO 81301

Why Some Rate Quotes Are So Different And Why "Points" Are On The Rise

It was yet another tough week for the mortgage market with rates rising to their highest levels since 2009, but how high have they actually risen?

There's a correct answer and then there's the answer that can be gleaned from widespread media coverage of Freddie Mac's weekly mortgage rate survey. As is often the case during times of heightened volatility, surveybased rates tend to lag behind reality.

On a positive note, Freddie correctly identified a large uptick in rates as well as their status as the "highest since 2009." Unfortunately, the survey continues lagging behind the average lender based on an objective review of actual rate sheets. Whereas Freddie moved up to 5.27%, most lenders are at least a quarter of a point higher.



Office: 970-828-1610 Mobile: 970-759-2671 Fax: 970-828-1611 ppritchard@animasmountainmortgage.com View My Website

National Average Mortgage Rates



Mortgage News Daily

inor tgage i temp i	Juliy		
30 Yr. Fixed	7.43%	-0.02	0.00
15 Yr. Fixed	6.85%	-0.01	0.00
30 Yr. FHA	6.92%	-0.03	0.00
30 Yr. Jumbo	7.63%	-0.01	0.00
5/1 ARM	7.50%	0.00	0.00
Freddie Mac			
30 Yr. Fixed	7.17%	-0.27	0.00
15 Yr. Fixed	6.44%	-0.32	0.00
Rates as of: 4/29			

Market Data

	Price / Yield	Change
MBS UMBS 6.0	99.53	+0.16
MBS GNMA 6.0	100.57	+0.21
10 YR Treasury	4.6187	-0.0458
30 YR Treasury	4.7440	-0.0299
Pricing as of: 4/29 1:25PM EST		

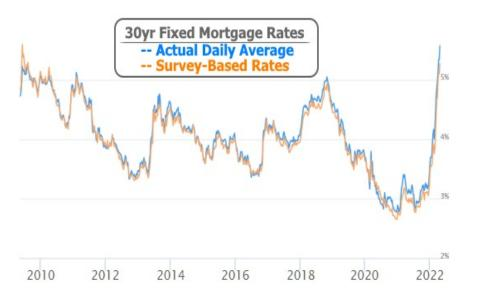
Recent Housing Data

		Value	Change
Mortgage Apps	Apr 24	196.7	-2.67%
Building Permits	Mar	1.46M	-3.95%
Housing Starts	Mar	1.32M	-13.15%
New Home Sales	Mar	693K	+4.68%
Pending Home Sales	Feb	75.6	+1.75%
Existing Home Sales	Feb	3.97M	-0.75%
Builder Confidence	Mar	51	+6.25%

© 2024 MBS Live, LLC. - This newsletter is a service of MarketNewsletters.com.

The interest rates provided in this newsletter are national averages from independent data sources. Rate/APR terms may differ from those listed above based on the creditworthiness of the borrower. All information provided "as is" for informational purposes only, not intended for trading purposes or financial advice.

This doesn't mean Freddie is "wrong" when it comes to rates. The survey is just limited in terms of what it can tell us regarding same-day availability of rates in a rapidly changing environment. Over longer time horizons and for the purpose of getting a general sense of how rates have been moving, the survey serves its purpose.



The other potential complication is that Freddie's survey has another cost component that isn't captured in headlines. In addition to the rate itself, "points" are also included. 1 point = 1% of the loan balance, paid upfront in order to obtain a lower interest rate. The rate reducing power of a point can vary over time, but at the moment, 1 point is generally worth at least 0.25% in rate. For instance, a rate of 5.25% with 1 point is roughly the same as a rate of 5.5% with no points.

While it's great that Freddie also publishes points, the unfortunate reality is that media headlines and consumers tend to focus on the rate itself.

Are people really paying extra points on mortgages right now? Aren't points "bad?"

There's an old, popular, and oftentimes valid idea that you shouldn't pay extra points for a mortgage. It's especially valid when rates are broadly trending lower or if there's any other reason a homeowner expects to sell or refinance in the foreseeable near-term future. You'd have to hold on to that mortgage for a certain amount of time before the monthly payment savings offset the additional upfront cost. There's also the question of what else could be done with the money today that might benefit your personal balance sheet more than a modest reduction in monthly payment (i.e. paying off other debt, adding to investments, etc.).

The fact of the matter is that points are almost always simply a choice between paying upfront versus paying over time. More often than not, it was easier to make a case for not paying points during most of the past 40 years. In many cases that's still true, but at the moment, points can't be avoided in certain scenarios!

Why do certain scenarios require "points" right now?

Whether or not a loan quote actually shows "points," there's always an interest rate and an upfront cost associated with any loan. For instance, if your lender sells your loan, the rate of the loan will determine the price the lender receives. Higher rates mean higher monthly payments, so banks that buy loans are willing to pay more for those upfront. Incidentally, this is why you, as a consumer, can pay less upfront when you opt for the higher rate-because the bank that's ultimately buying your loan ("the investor") will cover the cost you would otherwise have paid in the form of upfront points. Your lender gets it either way.

© 2024 MBS Live, LLC. - This newsletter is a service of MarketNewsletters.com.

The interest rates provided in this newsletter are national averages from independent data sources. Rate/APR terms may differ from those listed above based on the creditworthiness of the borrower. All information provided "as is" for informational purposes only, not intended for trading purposes or financial advice.

Here's the issue right now though: due to market volatility and the speed with which rates have risen, investors simply aren't paying up for higher rates. It always takes some time for the market for higher rates to become active after fast spikes and 2022 has been the fastest spike in decades. Additionally, any time rates are significantly higher than they've been, lenders are concerned that today's new mortgages will be refinanced very quickly as soon as rates fall.

Why would a lender not want you to refi too soon?

Remember the point (no pun intended) about each interest rate having an associated cost? In cases of higher rates, that cost structure means an investor might front \$104,000 to buy a loan with a principal balance of \$100,000. They would then need to keep that loan long enough to earn at least \$4000 of interest just to break even because they will only receive the principal balance of \$100k when the loan is refi'd or paid off.

Where this becomes particularly problematic is for certain loans that inherently carry big additional costs. Things like 2nd homes, investment properties, lower FICO scores and higher loan-to-value ratios can quickly rack up several points in additional costs that have to be absorbed either by paying points upfront or by higher interest rates. During more normal times, those higher rates would allow the investor to cover those additional costs. At present, investors aren't offering much of a premium for higher rates. That leaves borrowers with only one option of paying those points upfront.

Why is all this happening?

Quite simply, the market continues adjusting to a new reality where the Federal Reserve (aka "the Fed") is rapidly removing the rate-friendly punchbowl of monetary policy that's been in place since the start of the pandemic. This is a topic we've covered fairly extensively in recent newsletters, so there's no need to belabor the point. Here are links to the last two examples:

The Fed's Playbook is Already Out For Next Week Mortgage Rates Are a Bit Higher (And Way Lower) Than You've Been Told


This week essentially brought more of the same with the Fed confirming all of the market's fears about the pace of rate hikes and the winding down of the Fed's bond buying efforts. NOTE: Wednesday's Fed rate hike has NOTHING to do with this week's mortgage rate movement. That rate hike was priced into the market months ago. Markets were more interested in the official announcement of the Fed's balance sheet normalization. This was also widely expected, but the details weren't fully confirmed. Bottom line: this week's rate volatility was the byproduct of traders adjusting to the details of the normalization plan.

Subscribe to my newsletter online at: http://housingnewsletters.com/animas-mountain-mortgage

Recent Economic Data

Date	Event	Actual	Forecast	Prior
Monday, May 02				
10:00AM	Apr ISM Manufacturing PMI	55.4	57.6	57.1
10:00AM	Mar Construction spending (%)	0.1	0.7	0.5
Tuesday, May 03				
10:00AM	Mar Factory orders mm (%)	2.2	1.1	-0.5
Wednesday, May 04				

Event Importance:



 $\ensuremath{\mathbb{C}}$ 2024 MBS Live, LLC. - This newsletter is a service of <u>MarketNewsletters.com</u>.

The interest rates provided in this newsletter are national averages from independent data sources. Rate/APR terms may differ from those listed above based on the creditworthiness of the borrower. All information provided "as is" for informational purposes only, not intended for trading purposes or financial advice.

Read or subscribe to my newsletter online at: http://housingnewsletters.com/animas-mountain-mortgage

Date Event	Actual	Forecast	Prior
7:00AM w/e MBA Purchase Index	244.4		234.7
7:00AM w/e MBA Refi Index	932.3		930.7
8:15AM Apr ADP National Employment (k)	247	395	455
8:30AM Mar International trade mm \$ (bl)	-109.8	-107.0	-89.2
10:00AM Apr ISM N-Mfg Bus Act	59.1		55.5
10:00AM Apr ISM N-Mfg PMI	57.1	58.5	58.3
2:00PM N/A FOMC rate decision (%)	0.750 - 1.000	0.875	0.375
2:30PM Powell Press Conference			
Thursday, May 05			
8:30AM Q1 Labor Costs Preliminary (%)	11.6	9.9	0.9
8:30AM Q1 Productivity Preliminary (%)	-7.5	-5.4	6.6
8:30AM w/e Jobless Claims (k)	200	182	180
Friday, May 06			
8:30AM Apr Average earnings mm (%)	0.3	0.4	0.4
8:30AM Apr Non-farm payrolls (k)	428	391	431
8:30AM Apr Unemployment rate mm (%)	3.6	3.5	3.6
Monday, May 09			
10:00AM Mar Wholesale inventories mm (%)	2.3	2.3	2.3
Tuesday, May 10			
1:00PM 3-Yr Note Auction (bl) 45			
Wednesday, May 11			
7:00AM w/e MBA Purchase Index	255.4		244.4
7:00AM w/e MBA Refi Index	913.6		932.3
8:30AM Apr Consumer Price Index (CPI) (%)	0.3	0.2	1.2
8:30AM Apr Core CPI (Annual) (%)	6.2	6.0	6.5
8:30AM Apr CPI (annual) (%)	8.3	8.1	8.5
8:30AM Apr Core CPI, Monthly (%)	0.6	0.4	0.3
Thursday, May 12			
8:30AM Apr Producer Prices (%)	0.5	0.5	1.4
8:30AM Apr Core Producer Prices YY (%)	8.8	8.9	9.2
Friday, May 13			
8:30AM Apr Import prices mm (%)	0.0	0.6	2.6
8:30AM Apr Export prices mm (%)	0.6	0.7	4.5
10:00AM May 1yr Inflation Outlook (%)	5.4		5.4
10:00AM May Consumer Sentiment	59.1	64.0	65.2
10:00AM May 5yr Inflation Outlook (%)	3.0		3.0
Tuesday, Jul 12			
1:00PM 10-yr Note Auction (bl)	33		

© 2024 MBS Live, LLC. - This newsletter is a service of <u>MarketNewsletters.com</u>.

The interest rates provided in this newsletter are national averages from independent data sources. Rate/APR terms may differ from those listed above based on the creditworthiness of the borrower. All information provided "as is" for informational purposes only, not intended for trading purposes or financial advice.

Read or subscribe to my newsletter online at: http://housingnewsletters.com/animas-mountain-mortgage

Date	Event	Actual	Forecast	Prior	
1:00PM	30-Yr Bond Auction (bl)	19			

© 2024 MBS Live, LLC. - This newsletter is a service of <u>MarketNewsletters.com</u>.

The interest rates provided in this newsletter are national averages from independent data sources. Rate/APR terms may differ from those listed above based on the creditworthiness of the borrower. All information provided "as is" for informational purposes only, not intended for trading purposes or financial advice.

Read or subscribe to my newsletter online at: <u>http://housingnewsletters.com/animas-mountain-mortgage</u>