

Michael Trahan
The Best Loan Officer, IAMTBLO, LLC
NMLS 1648469 CO 100023839
225 Union Blvd STE 150 Lakewood, Colorado 80228-\_\_\_

Office: 3038357113 Mobile: 3038075220 Fax: 3037439339 mike@iamtblo.com View My Website

# The Fed Will Still Raise Rates in March, And That's Why Rates May Keep Falling

There's certainly a chicken/egg problem when it comes to interest rate news. Is it the Fed's decisions that move rates? Or do market forces move rates, thus forcing the Fed to react?

The answer is somewhere in between. If inflation and economic growth were always positive, low, and stable, the Fed would never lift a finger, but they are compelled to act when stability is threatened.

Since March 2020, the Fed has acted quite a bit. They maintained rate-friendly policies for almost 2 years and then got precipitously unfriendly early in 2022. "Unfriendly," in this case, refers to hiking the Fed Funds Rate and buying fewer bonds on the open market. The combined effect was one of the sharpest rate spikes in history.

Now after more than a year of unfriendliness, the Fed is finally thinking about leveling off and seeing how things play out without too many more rate hikes. They've already decreased the pace from 0.75% per meeting to 0.25%.

This isn't a random decision on the part of the Fed. It comes in response to shifts in inflation data as well as other signs that their unfriendly policies are having an effect on the economy.

The latest sign is the banking drama that has been in the news this week. It began with Silicon Valley Bank last week but spiraled into a bigger problem with the closure of Signature bank over the weekend. Many people have never heard of these institutions, but they now represent the 2nd and 3rd largest bank failure in US history.

Many people have heard of Credit Suisse. While the European institution has been on shaky ground for months, markets nonetheless reacted to news that it too could get swept up in the recent drama. The stock price plummeted almost all week and other European banks moved lower in sympathy.

All of the above contributed to yet another week with an obvious "flight to safety" in the market. In not so many words, this involves selling riskier assets like stocks and buying bonds. When traders buy bonds, it pushes interest rates lower (represented by US 10yr Treasury yields in the chart below), all other things being equal.

## National Average Mortgage Rates



	Rate	Change	Points
Mortgage News I	Daily		
30 Yr. Fixed	6.43%	+0.02	0.00
15 Yr. Fixed	5.95%	0.00	0.00
30 Yr. FHA	5.82%	+0.02	0.00
30 Yr. Jumbo	6.62%	0.00	0.00
5/1 ARM	6.28%	-0.01	0.00
Freddie Mac			
30 Yr. Fixed	6.35%	-0.51	0.00
15 Yr. Fixed	5.51%	-0.65	0.00

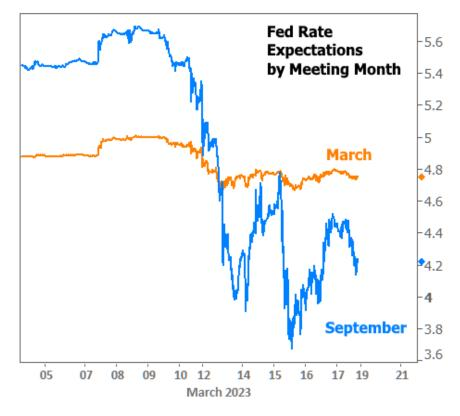
## **Recent Housing Data**

Rates as of: 8/30

		Value	Change
Mortgage Apps	Aug 28	226.9	+0.49%
Building Permits	Mar	1.46M	-3.95%
Housing Starts	Mar	1.32M	-13.15%
New Home Sales	Mar	693K	+4.68%
Pending Home Sales	Feb	75.6	+1.75%
Existing Home Sales	Feb	3.97M	-0.75%
Builder Confidence	Mar	51	+6.25%

© 2024 MBS Live, LLC. - This newsletter is a service of MarketNewsletters.com.

The interest rates provided in this newsletter are national averages from independent data sources. Rate/APR terms may differ from those listed above based on the creditworthiness of the borrower. All information provided "as is" for informational purposes only, not intended for trading purposes or financial advice.

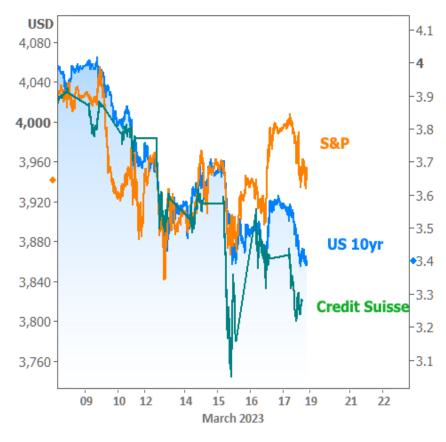


Despite the apparent panic in financial markets, the Fed will almost certainly continue to hike rates when it meets next week. It will also almost certainly signal that additional rate hikes are possible, if not probable, and that they depend much more on the path of inflation than on a handful of mismanaged banks experiencing trouble coping with a tough rate environment.

When that happens, keep in mind that the market is less concerned with how the Fed changes rates at the current meeting and more interested in how the rate outlook evolves for the coming months. That outlook is driven by two things: the Fed's stance on the economy and the economy itself.

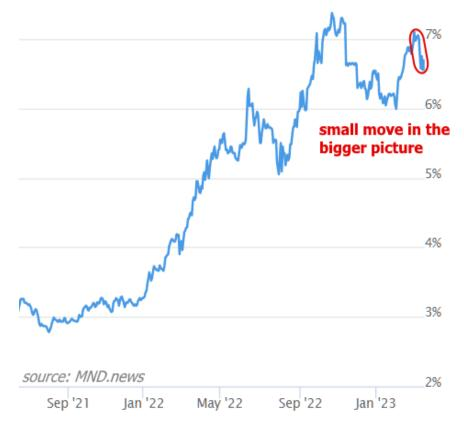
By maintaining a tough stance on rates, the Fed makes it harder for the economy to experience strong growth. It also means inflation will have a harder time experiencing a resurgence. That adds up to downward pressure on rates in the longer term.

As for the current week, the drop in rates was driven not only by the flight to safety, but also the expectation that the Fed will be able to start cutting rates by the end of the year. This can be seen in the following chart with September's Fed Funds Rate expectations falling below March.

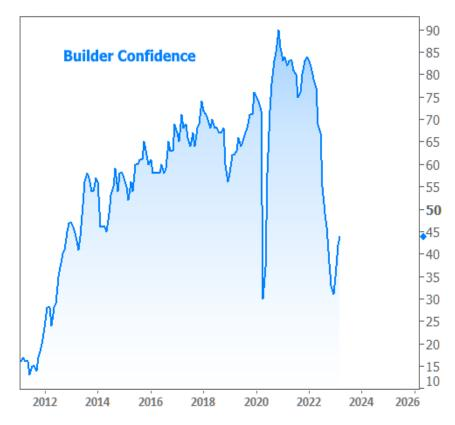


Unfortunately for the mortgage market, a classic flight to safety tends to benefit Treasuries first and foremost, even though the 10yr Treasury is often used as a benchmark for mortgage rate movement. Mortgages definitely improved--just not as noticeably as Treasuries.





That's OK though. The most sustainable improvement in mortgage rates is the improvement that happens gradually. The housing market is already responding the the apparent ceiling in rates seen in the chart above. Ever since the highs in late 2022, housing metrics have slowly come off their lower levels, as seen in the latest construction and builder confidence data released this week.



Existing and New home sales will both be released next week for the month of February, but when it comes to market movement and the impact on rates, all eyes will be on Wednesday afternoon's Fed events.

Why events? It's not just the Fed's rate hike that happens on Wednesday. They'll also have quite a few updates to the verbiage of the policy announcement. Those words will help frame the policy path going forward. Markets will get even more clarity and insight from the updated forecasts for future rate hikes (or cuts?) submitted by each Fed member. Those forecasts will likely be at odds with market expectations and it will be interesting to see how the market reacts when confronted with that reality.

Last but not least, every Fed day concludes with a press conference from the Fed Chair. This one will be one of the most important and informative in recent memory as Powell will be forced to choose between policy goals and calming a potentially panicked market.

Subscribe to my newsletter online at: http://housingnewsletters.com/thebestloanofficer

#### Recent Economic Data

Date	Event	Actual	Forecast	Prior		
Tuesday, Mar 14						
8:30AM	Feb m/m Headline CPI (%)	0.4	0.4	0.5		
8:30AM	Feb y/y CORE CPI (%)	5.5	5.5	5.6		
8:30AM	Feb m/m CORE CPI (%)	0.5	0.4	0.4		
8:30AM	Feb y/y Headline CPI (%)	6.0	6.0	6.4		
Wednesday, Mar 15						
7:00AM	w/e MBA Purchase Index	165.6		154.4		

# **Event Importance:**

© 2024 MBS Live, LLC. - This newsletter is a service of MarketNewsletters.com.

The interest rates provided in this newsletter are national averages from independent data sources. Rate/APR terms may differ from those listed above based on the creditworthiness of the borrower. All information provided "as is" for informational purposes only, not intended for trading purposes or financial advice.

DateEventActual7:00AMw/e MBA Refi Index458.98:30AMFeb Core Producer Prices YY (%)4.48:30AMFeb Retail Sales (%)-0.4	5.2 -0.3 0.4	Prior 437.9 5.4 3.0
8:30AM Feb Core Producer Prices YY (%) 4.4	5.2 -0.3 0.4	5.4
	-0.3 0.4	
8:30AM Feb Retail Sales (%) -0.4	0.4	3.0
8:30AM Feb Core Producer Prices MM (%) 0.0	-8.00	0.5
8:30AM Mar NY Fed Manufacturing -24.6		-5.80
10:00AM Mar NAHB housing market indx 44	40	42
10:00AM Jan Business Inventories (%) -0.1	0.0	0.3
Thursday, Mar 16		
8:30AM Feb House starts mm: change (%) 9.8		-4.5
8:30AM Feb Build permits: change mm (%) 13.8		0.1
8:30AM Mar Philly Fed Business Index -23.2	-15.6	-24.3
Friday, Mar 17		
9:15AM Feb Industrial Production (%) 0.0	0.2	0.0
10:00AM Mar 1yr Inflation Outlook (%) 3.8		4.1
10:00AM Mar 5yr Inflation Outlook (%) 2.8		2.9
10:00AM Mar Consumer Sentiment 63.4	67.0	67.0
10:00AM Feb Leading index chg mm (%) -0.3	-0.3	-0.3
Tuesday, Mar 21		
10:00AM Feb Existing home sales (ml) 4.58	4.20	4.00
10:00AM Feb Exist. home sales % chg (%) +14.5	5.0	-0.7
Wednesday, Mar 22		
7:00AM w/e MBA Purchase Index 169.3		165.6
7:00AM w/e MBA Refi Index 481.3		458.9
2:00PM N/A FOMC rate decision (%) 4.750 - 5.000	4.875	4.625
Thursday, Mar 23		
8:30AM w/e Jobless Claims (k) 191	197	192
10:00AM Feb New Home Sales (%) (%) 1.1		7.2
10:00AM Feb New Home Sales (ml) 0.640	0.650	0.670
Friday, Mar 24	!	
8:30AM Feb Durable goods (%) -1.0	0.6	-4.5
9:45AM Mar Markit Composite PMI 53.3	47.5	50.1
Wednesday, Apr 19		
1:00PM 20-Yr Bond Auction (bl) 12		

The interest rates provided in this newsletter are national averages from independent data sources. Rate/APR terms may differ from those listed above based on the creditworthiness of the borrower. All information provided "as is" for informational purposes only, not intended for trading purposes or financial advice.

# **Professional Mortgage Lending**

With over two decades of experience in the mortgage business and a background that sets me apart from many lenders, I bring an unprecedented level of expertise to each client. Through knowledge of current lending markets, and access to innovative products for buyers with unique backgrounds my clients can expect justifiable results quickly and easily. More than simply understanding numbers though; tech-savvy communication ensures quick returns on questions while always keeping their best interests at heart is what truly makes me stand out.

Finding the right professionals to make life's big decisions can be daunting. A great doctor and lawyer, a savvy financial advisor, and a spiritual leader – these are all important considerations. But don't forget your mortgage situation! It pays to have an experienced professional helping you navigate one of life's largest investments in order for it to pay off down the road. Let me offer that expert guidance through my trusted services - I'd love to help make this process as straightforward as possible so you get exactly what you need out of home ownership.

Michael Trahan

