

## Northeast Financial LLC

NMLS# 117273, Mortgage Broker

48 Meriden Rd, Suite 1 Middlefield, CT 06455

Office: 844.788.7237 info@northeast-mortgage.com

# Mortgage Rates Jumped Over 7% This Week, Even if You Heard They Were 6.71%

Mortgage rates have been hovering in the high 6's for weeks, but they broke above 7% on Thursday. At the same time, multiple news outlets reported a 30yr fixed rate of 6.71%. Who's lying?

While the 6.71% news may be prolific, it is all traced back to one source: Freddie Mac's weekly rate survey. This is the longest-standing mortgage rate index in the US and the most widely cited. It does a great job of capturing general levels over the long run, but it doesn't necessarily line up with the reality in the trenches on any given day.

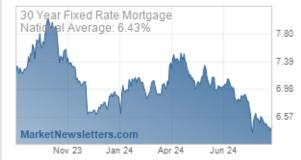
Here's the reality: 6.71% implies widespread availability of 6.625% and 6.75% (rates are most frequently offered in .125% increments, and 6.71% is an average). You could certainly get a rate of 6.625% if your scenario, credit, and down-payment were ideal, but at the average lender, you'd be paying a bit more upfront.

In other words, you'd be paying "points" in some form or another. Freddie's survey used to collect information on points. It no longer does. That means a loan at 6.625% with 1 point is counted the same as a loan at 6.625% and no points. But those two loans are not the same. In fact, a point is worth roughly 0.50% in rate! So the "no point" equivalent of 6.625% is actually 7.125%.

The other complicating factor is that Freddie reports the average rate over the preceding 5 business days. In this week's case, rates were in the process of jumping on Thursday--a day that won't be reflected in Freddie's numbers until next week.

With all that in mind, it's less of a surprise to consider that MND's rate index (which accounts for points) jumped back over 7% on Thursday and has been running slightly higher in general.

#### National Average Mortgage Rates



#### Mortgage News Daily 30 Yr. Fixed 6.43% +0.02 0.00 15 Yr. Fixed 5.95% 0.00 0.00 30 Yr. FHA 5.82% +0.02 0.00 30 Yr. Jumbo 0.00 6.62% 0.00 5/1 ARM 6.28% -0.01 0.00 **Freddie Mac** 30 Yr. Fixed 6.35% -0.51 0.00 15 Yr. Fixed 5.51% -0.65 0.00 Rates as of: 8/30

Rate

Change

Points

#### Market Data

	Price / Yield	Change
MBS UMBS 5.0	99.35	-0.16
MBS GNMA 5.0	99.91	-0.04
10 YR Treasury	3.9039	+0.0424
30 YR Treasury	4.1932	+0.0468
Pricing as of: 8/30 5:59PM EST		

#### **Recent Housing Data**

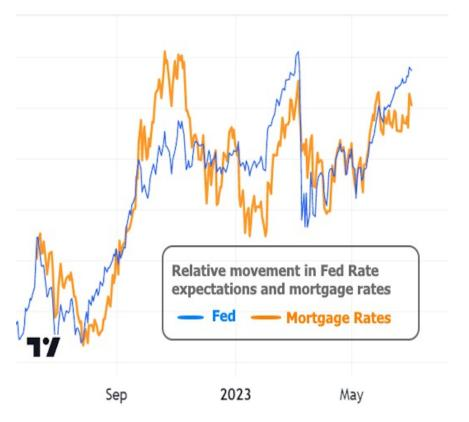
		Value	Change
Mortgage Apps	Aug 28	226.9	+0.49%
<b>Building Permits</b>	Mar	1.46M	-3.95%
Housing Starts	Mar	1.32M	-13.15%
New Home Sales	Mar	693K	+4.68%
Pending Home Sales	Feb	75.6	+1.75%
Existing Home Sales	Feb	3.97M	-0.75%
Builder Confidence	Mar	51	+6.25%

© 2024 MBS Live, LLC. - This newsletter is a service of MarketNewsletters.com.

The interest rates provided in this newsletter are national averages from independent data sources. Rate/APR terms may differ from those listed above based on the creditworthiness of the borrower. All information provided "as is" for informational purposes only, not intended for trading purposes or financial advice.



Thursday's jump was driven by data. Both GDP and Jobless Claims data turned out to be stronger than expected. Strong data tends to push rates higher--especially at present when market participants know that economic resilience means a resumption of rate hikes from the Fed. The Fed doesn't set mortgage rates directly, but expectations for future hikes correlate with mortgage rate movement.

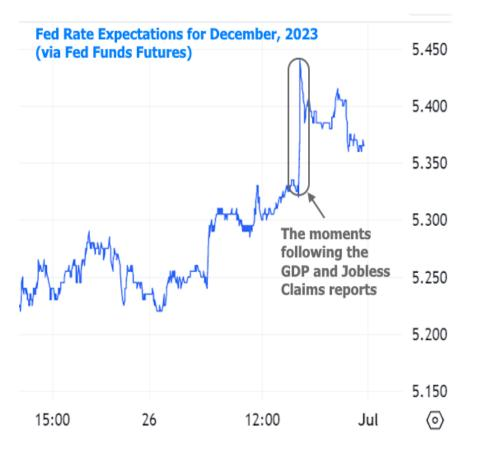


And here's a closer look at how Fed rate expectations evolved this week:

© 2024 MBS Live, LLC. - This newsletter is a service of MarketNewsletters.com.

The interest rates provided in this newsletter are national averages from independent data sources. Rate/APR terms may differ from those listed above based on the creditworthiness of the borrower. All information provided "as is" for informational purposes only, not intended for trading purposes or financial advice.

Read or subscribe to my newsletter online at: http://housingnewsletters.com/northeastfinancial



We can get more perspective on recent rate movement by examining 10yr Treasury yields, which tend to move much like mortgage rates. Last week, we examined a 10yr yield range between 3.72 and 3.84%. This has been a mostly boring sideways grind as the market waits for data like Thursday's. Interestingly enough, Thursday just barely resulted in a challenge to the ceiling, and yields were back in the range by Friday.



© 2024 MBS Live, LLC. - This newsletter is a service of <u>MarketNewsletters.com</u>.

The interest rates provided in this newsletter are national averages from independent data sources. Rate/APR terms may differ from those listed above based on the creditworthiness of the borrower. All information provided "as is" for informational purposes only, not intended for trading purposes or financial advice.

Read or subscribe to my newsletter online at: http://housingnewsletters.com/northeastfinancial

What's the significance? It simply speaks the indecision that continues plaguing the rate market. This range is a drop in the bigger picture bucket. It will take much bigger moves driven by much more data to create meaningful change in the rate landscape.

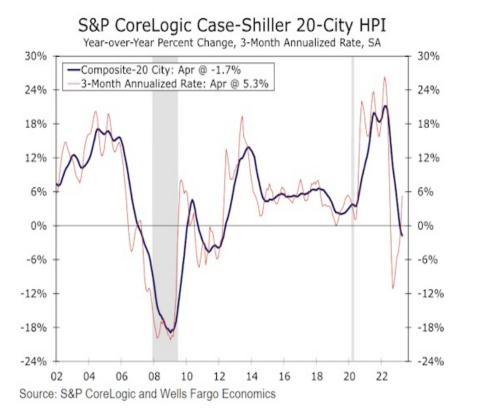


In this week's housing-related data, home prices defied expectations with FHFA's index rising 0.7% in April. Case Shiller's index was expected to fall 2.6%, but fell only 1.7% over the same time (it is more volatile than FHFA).

© 2024 MBS Live, LLC. - This newsletter is a service of <u>MarketNewsletters.com</u>.

The interest rates provided in this newsletter are national averages from independent data sources. Rate/APR terms may differ from those listed above based on the creditworthiness of the borrower. All information provided "as is" for informational purposes only, not intended for trading purposes or financial advice.

Read or subscribe to my newsletter online at: <u>http://housingnewsletters.com/northeastfinancial</u>



New Home Sales came in much higher than expected, and have generally been the saving grace for home sales data as high rates keep homeowners reluctant to give up the low rates on their existing homes.



Subscribe to my newsletter online at: http://housingnewsletters.com/northeastfinancial

#### **Recent Economic Data**

Event Importance: No Stars = Insignificant ☆ Low

© 2024 MBS Live, LLC. - This newsletter is a service of MarketNewsletters.com.

The interest rates provided in this newsletter are national averages from independent data sources. Rate/APR terms may differ from those listed above based on the creditworthiness of the borrower. All information provided "as is" for informational purposes only, not intended for trading purposes or financial advice.

Read or subscribe to my newsletter online at: <u>http://housingnewsletters.com/northeastfinancial</u>

_			_		
Date	Event	Actual	Forecast	Prior	
Tuesday, .	Jun 27				
8:30AM	May Durable goods (%)	1.7%	-1%	1.2%	
9:00AM	Apr FHFA Home Price Index m/m (%)	0.7%	0.3%	0.5%	
9:00AM	Apr FHFA Home Prices y/y (%)	3.1%	3.1%	3.7%	
9:00AM	Apr Case Shiller Home Prices-20 y/y (%)	-1.7%	-2.6%	-1.1%	
10:00AM	Jun Consumer Confidence (%)	109.7	104	102.5	
10:00AM	May New Home Sales (ml)	0.763M	0.675M	0.68M	
Thursday	Jun 29				
8:30AM	Jun/24 Jobless Claims (k)	239K	265K	265K	
8:30AM	Q1 GDP sales Final (%)	4.2%	3.5%	1.1%	
10:00AM	May Pending Home Sales (%)	-2.7%	-0.5%	-0.4%	
Friday, Ju	n 30				
8:30AM	May Core PCE Inflation (y/y) (%)	4.6%	4.7%	4.7%	
8:30AM	May Core PCE (m/m) (%)	0.3%	0.3%	0.4%	
9:45AM	Jun Chicago PMI	41.5	44	40.4	
10:00AM	Jun Consumer Sentiment (ip)	64.4	63.9	59.2	
10:00AM	Jun Sentiment: 1y Inflation (%)	3.3%		4.2%	
10:00AM	Jun Sentiment: 5y Inflation (%)	3%		3.1%	
10:00AM	Jun U Mich conditions	69	68	64.9	
Monday, .	Jul 03				
10:00AM	Jun ISM Manufacturing PMI	46	47	46.9	
Wednesd	ay, Jul 05		· · · · · · · · · · · · · · · · · · ·		
2:00PM	FOMC Minutes				
Thursday	Jul 06				
7:00AM	Jun/30 MBA Refi Index	421.3		439.2	
7:00AM	Jun/30 MBA Purchase Index	162.4		170.3	
8:15AM	Jun ADP jobs (k)	497K	228K	267K	
8:30AM	Jul/01 Jobless Claims (k)	248K	245K	236K	
9:45AM	Jun S&P Global Services PMI	54.4	54.1	54.9	
10:00AM	Jun ISM N-Mfg PMI	53.9	51	50.3	
10:00AM	May USA JOLTS Job Openings	9.8M	9.935M	10.32M	
Friday, Jul 07					
8:30AM	Jun Unemployment rate mm (%)	3.6%	3.6%	3.7%	
8:30AM	Jun Average earnings mm (%)	0.4%	0.3%	0.4%	

Moderate
★ Important
★ ★ Very Important

© 2024 MBS Live, LLC. - This newsletter is a service of <u>MarketNewsletters.com</u>.

The interest rates provided in this newsletter are national averages from independent data sources. Rate/APR terms may differ from those listed above based on the creditworthiness of the borrower. All information provided "as is" for informational purposes only, not intended for trading purposes or financial advice.

Read or subscribe to my newsletter online at: <u>http://housingnewsletters.com/northeastfinancial</u>