

Peter Bethke

President, A+ Mortgage Services, Inc Personal NMLS 264756 Corporate NMLS 259353 Florida W188S7820 Racine Ave suite 100 Muskego, WI 53150

Everything's Relative, And Rates Had a Relatively Good Week

While it's possible to accuse mortgage rates of experiencing volatility over the past few days, this week was exceptionally calm compared to last week. So "everything's relative," and relatively speaking, that's a win.

Here's a snapshot of the action as told by 10yr Treasury yields, which tend to be moving in the same direction as mortgage rates:



As the chart points out, Thursday's 30yr bond auction brought this week's only instance of excess volatility. This refers to The Treasury Department's regularly scheduled auctions of US debt--some of the only interesting items on this week's event calendar as far as rates were concerned.

In general, Treasuries are the tour guides for the bonds that drive mortgage rates (MBS or mortgage-backed securities). They tend to hang out closer to the tour bus while MBS go off in search of adventure, but everyone is generally moving to the same places at the same time.

© 2024 MBS Live, LLC. - This newsletter is a service of <u>MarketNewsletters.com.</u>

The interest rates provided in this newsletter are national averages from independent data sources. Rate/APR terms may differ from those listed above based on the creditworthiness of the borrower. All information provided "as is" for informational purposes only, not intended for trading purposes or financial advice.

Read or subscribe to my newsletter online at: <u>http://housingnewsletters.com/aplusmortgage</u>

Office: 414-405-8065 Mobile: 414-405-8065 Fax: 262-679-8800 pete@aplusmortgageservices.com View My Website

National Average Mortgage Rates



Mortgage News Daily 30 Yr. Fixed 6.43% +0.02 0.00 15 Yr. Fixed 5.95% 0.00 0.00 30 Yr. FHA 5.82% +0.02 0.00 30 Yr. Jumbo 6.62% 0.00 0.00 5/1 ARM 6.28% -0.01 0.00 **Freddie Mac** 30 Yr. Fixed 6.35% -0.51 0.00 15 Yr. Fixed 5.51% -0.65 0.00 Rates as of: 8/30

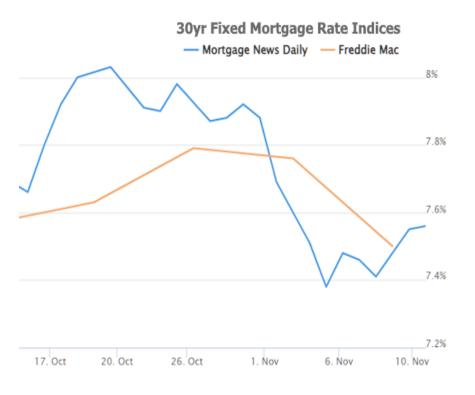
Market Data

	Price / Yield	Change
MBS UMBS 5.0	99.35	-0.16
MBS GNMA 5.0	99.91	-0.04
10 YR Treasury	3.9039	+0.0424
30 YR Treasury	4.1932	+0.0468
Pricing as of: 8/30 5:59PM EST		

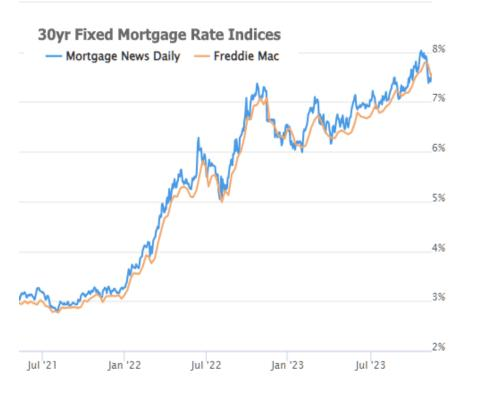
Recent Housing Data

		Value	Change
Mortgage Apps	Aug 28	226.9	+0.49%
Building Permits	Mar	1.46M	-3.95%
Housing Starts	Mar	1.32M	-13.15%
New Home Sales	Mar	693K	+4.68%
Pending Home Sales	Feb	75.6	+1.75%
Existing Home Sales	Feb	3.97M	-0.75%
Builder Confidence	Mar	51	+6.25%

In other words, a big, volatile jump in Treasury yields often suggests the same for mortgage rates. Fortunately, this particular jump wasn't that big, and the 30yr Treasury bond is less correlated with mortgage rates than 5 or 10yr Treasuries. The result was only a modest increase in rates on Thursday and not one that erased too much of the recent improvements.



Of course we should remember that everything's relative...



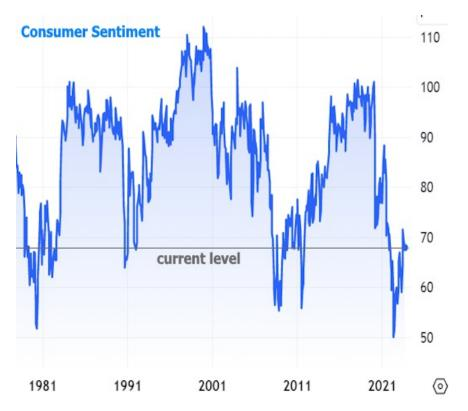
© 2024 MBS Live, LLC. - This newsletter is a service of <u>MarketNewsletters.com</u>.

The interest rates provided in this newsletter are national averages from independent data sources. Rate/APR terms may differ from those listed above based on the creditworthiness of the borrower. All information provided "as is" for informational purposes only, not intended for trading purposes or financial advice.

The chart above is not intended to rain on any parades, but merely to put them in context. It shows 3 previous instances of rates appearing to top out and push back against long term highs only to be persistently dragged higher. All that to say: it's promising to see rates mostly holding last week's improvement, but as far as long journeys go, it's best viewed a solid first few steps.

In order to continue the journey, the bond market (which dictates rates) will need to see the same things it's been wanting to see: lower inflation, softer economic data, and for the Federal Reserve to be seeing the same things. This week was very light with respect to data--especially inflation data--but there was an anecdotal mixed bag on Friday in the form of the Consumer Sentiment Survey.

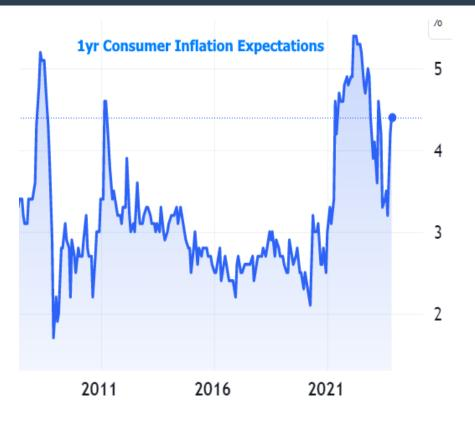
Consumers were more downbeat overall with the sentiment index falling to 60.4 from 63.8 previously. This is LOW territory--not as low as we've seen recently, but nonetheless in line with some of the worse levels in more than 10 years.



In and of itself, low sentiment would be good for rates because downbeat economic data tends to suggest slower growth and lower inflation. But if inflation expectations are contributing to the pessimism, it cancels out the good news for rates. Incidentally, the same survey has an "inflation expectations" component for both 1yr and 5yr time frames. The 5yr is fairly boring, but here's the 1yr:

© 2024 MBS Live, LLC. - This newsletter is a service of MarketNewsletters.com.

The interest rates provided in this newsletter are national averages from independent data sources. Rate/APR terms may differ from those listed above based on the creditworthiness of the borrower. All information provided "as is" for informational purposes only, not intended for trading purposes or financial advice.



Consumers aren't crystal balls, but the Fed does consider consumer inflation expectations in its assessment of inflation. Fortunately, this isn't the only place they look for that data and Fed Chair Powell has recently mentioned that other indicators of inflation expectations are showing much more promise. Beyond that, this data series tends to be overlycorrelated with fuel prices (although there is an odd and notable divergence from that trend at the moment):

© 2024 MBS Live, LLC. - This newsletter is a service of MarketNewsletters.com.

The interest rates provided in this newsletter are national averages from independent data sources. Rate/APR terms may differ from those listed above based on the creditworthiness of the borrower. All information provided "as is" for informational purposes only, not intended for trading purposes or financial advice.



Ultimately, consumer inflation expectations are a sideshow compared to the top tier inflation data. The Consumer Price Index (CPI), for example, has proven capable of rocking the rate market more than almost any other economic report apart from the jobs report. And we won't have to wait long for the next installment (this upcoming Tuesday).

The Fed has been clear and we should take them at their word that rates could be done moving higher if inflation and growth continue to cool, but that rates could easily move right back up if the data surprises to the upside.

Subscribe to my newsletter online at: http://housingnewsletters.com/aplusmortgage

Recent Economic Data

Date	Event	Actual	Forecast	Prior	
Tuesday, N	Tuesday, Nov 07				
1:00PM	3-Yr Note Auction (bl)	48			
Wednesday, Nov 08					
7:00AM	Nov/03 MBA Purchase Index				
7:00AM	Nov/03 MBA Refi Index	347.3		341.7	
10:00AM	Sep Wholesale inventories mm (%)	0.2%	0%	-0.1%	
1:00PM	10-Year Note Auction	4.519%		4.610%	
Thursday, Nov 09					
8:30AM	Nov/04 Jobless Claims (k)	217K	218K	217K	

Event Importance:



© 2024 MBS Live, LLC. - This newsletter is a service of MarketNewsletters.com.

The interest rates provided in this newsletter are national averages from independent data sources. Rate/APR terms may differ from those listed above based on the creditworthiness of the borrower. All information provided "as is" for informational purposes only, not intended for trading purposes or financial advice.

Date	Event	Actual	Forecast	Prior	
1:00PM	30-Year Bond Auction	4.769%		4.837%	
Tuesday, N	Tuesday, Nov 14				
8:30AM	Oct m/m Headline CPI (%)	0%	0.1%	0.4%	
8:30AM	Oct y/y Headline CPI (%)	3.2%	3.3%	3.7%	
8:30AM	Oct y/y CORE CPI (%)	4%	4.1%	4.1%	
8:30AM	Oct m/m CORE CPI (%)	0.2%	0.3%	0.3%	
Wednesda	ıy, Nov 15				
7:00AM	Nov/10 MBA Purchase Index	133.2		129	
7:00AM	Nov/10 MBA Purchase Index				
8:30AM	Nov NY Fed Manufacturing	9.1	-2.8	-4.6	
8:30AM	Oct Core Producer Prices MM (%)	0%	0.3%	0.3%	
8:30AM	Oct Core Producer Prices YY (%)	2.4%	2.7%	2.7%	
8:30AM	Oct Retail Sales (%)	-0.1%	-0.3%	0.7%	
10:00AM	Sep Business Inventories (%)	0.4%	0.4%	0.4%	
Thursday,	Nov 16				
8:30AM	Oct Import prices mm (%)	-0.8%	-0.3%	0.1%	
8:30AM	Nov/11 Jobless Claims (k)	231K	220K	217K	
8:30AM	Nov Philly Fed Business Index	-5.9	-9	-9	
9:15AM	Oct Industrial Production (%)	-0.6%	-0.3%	0.3%	
Friday, No	v 17				
8:30AM	Oct Housing starts number mm (ml)	1.372M	1.35M	1.358M	
8:30AM	Oct Building permits: number (ml)	1.487M	1.45M	1.471M	
Wednesday, Nov 22					
10:00AM	Nov Consumer Sentiment (ip)	61.3	60.5	63.8	
10:00AM	Nov Sentiment: 1y Inflation (%)	4.5%	4.4%	4.2%	
10:00AM	Nov Sentiment: 5y Inflation (%)	3.2%	3.2%	3%	

November 10, 2023

Celebrating my 21st year and specializing in lending in Wisconsin, NW Florida coast and Hwy 30a

You're in the right place. Helping people with home loans is all I have done for almost 21 years. Clear explanations, patience and expert advice are what my clients can expect. Information and education make the difference and to help people understand the loan process. Spending my day helping my clients is what I love to do!

Peter Bethke

© 2024 MBS Live, LLC. - This newsletter is a service of MarketNewsletters.com.

The interest rates provided in this newsletter are national averages from independent data sources. Rate/APR terms may differ from those listed above based on the creditworthiness of the borrower. All information provided "as is" for informational purposes only, not intended for trading purposes or financial advice.