

Todd GehrkeSales Manager, New American Funding-Denver Tech

5299 DTC Blvd # 420 Greenwood Village, CO 80111

Office: 720-608-0013 Mobile: 720-608-0013 todd@yestodd.com View My Website

The Dots Put an Exclamation Point on Record-Breaking Drop in Rates

We came into this week expecting the Fed's Dot Plot to set the tone, or at least to create a good amount of movement in rates, and that's exactly what happened.

The dot plot refers to a chart that appears 4 times a year in economic projections released by the Fed. Projections are not the same as predictions, but the dots still provide the market with valuable insight as to how the Fed will change short term interest rates if the economy evolves as expected.

Specifically, the Fed sees job growth generally moderating and inflation gradually falling toward target levels. The dots essentially say "if that stuff keeps happening in the same way it has been happening, here's where we expect the Fed Funds rate to be."

The last dot plot came out with the September Fed meeting. It showed the median rate staying about 0.50% higher than the previous dot plot in June. Rates didn't love that. With support from resilient economic data, the dots were a catalyst for a push up to the highest interest rates in decades by the end of October.

Heading into this week's dot plot, we knew things would look better for rates based on recent Fed speeches and more moderate economic data over the past 2 months, but we didn't know how much better. Here's exactly how things changed for the "end of 2024" time frame most scrutinized by market participants:

National Average Mortgage Rates



	Rate	Change	Points
Mortgage News I	Daily		
30 Yr. Fixed	6.99%	-0.12	0.00
15 Yr. Fixed	6.50%	-0.11	0.00
30 Yr. FHA	6.52%	-0.06	0.00
30 Yr. Jumbo	7.30%	-0.07	0.00
5/1 ARM	7.20%	-0.09	0.00
Freddie Mac			
30 Yr. Fixed	7.09%	-0.35	0.00
15 Yr. Fixed	6.38%	-0.38	0.00

Market Data

Rates as of: 5/15

	Price / Yield	Change
MBS UMBS 6.0	100.75	-0.05
MBS GNMA 6.0	101.40	-0.08
10 YR Treasury	4.3555	+0.0150
30 YR Treasury	4.4986	-0.0080

Pricing as of: 5/16 9:23AM EST

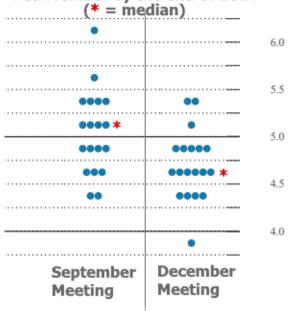
Recent Housing Data

		Value	Change
Mortgage Apps	May 15	198.1	+0.51%
Building Permits	Mar	1.46M	-3.95%
Housing Starts	Mar	1.32M	-13.15%
New Home Sales	Mar	693K	+4.68%
Pending Home Sales	Feb	75.6	+1.75%
Existing Home Sales	Feb	3.97M	-0.75%
Builder Confidence	Mar	51	+6.25%

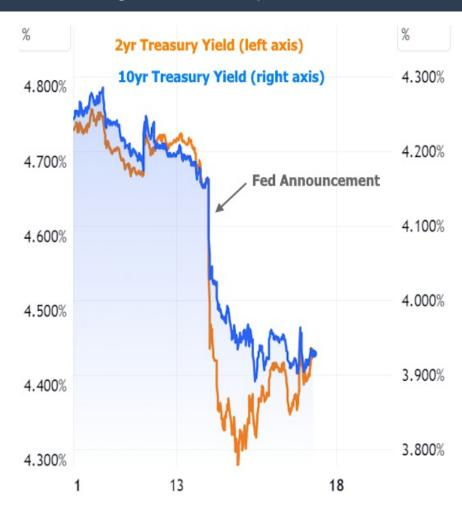
© 2024 MBS Live, LLC. - This newsletter is a service of MarketNewsletters.com.

The interest rates provided in this newsletter are national averages from independent data sources. Rate/APR terms may differ from those listed above based on the creditworthiness of the borrower. All information provided "as is" for informational purposes only, not intended for trading purposes or financial advice.

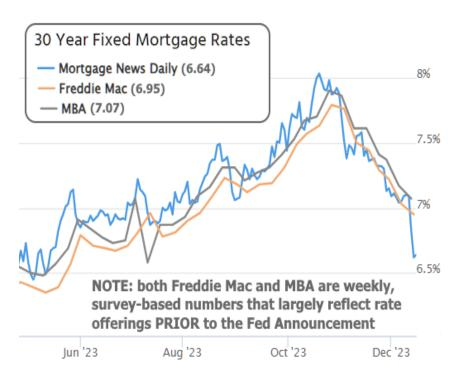




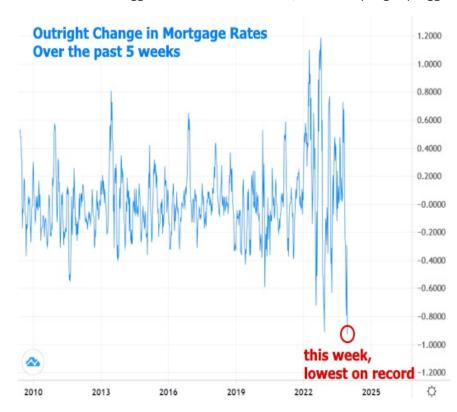
The median Fed member now sees the Fed Funds Rate at 4.625% by the end of 2024 as opposed to the 5.125% conveyed in September's dot plot. This was clearly better news than the market was expecting because here's what rates did when it came out:



2yr Treasury yields have more in common with near-term Fed Funds Rate expectations while 10yr yields move more like mortgage rates. Speaking of mortgage rates, they had quite a week, although you'd only know it by looking at actual daily averages such as the Mortgage News Daily index as opposed to weekly surveys that don't yet reflect the huge drop in the 2nd half of the week.



While Freddie Mac's rate index fell by bigger amounts in the 1980s on a few occasions, this is the biggest 5 week drop on record for the MND index. The following chart shows the 5-week change in rates. In other words, the drop that began in November is the biggest we've seen in decades, even if only slightly bigger than the drop seen last year.



© 2024 MBS Live, LLC. - This newsletter is a service of MarketNewsletters.com.

The interest rates provided in this newsletter are national averages from independent data sources. Rate/APR terms may differ from those listed above based on the creditworthiness of the borrower. All information provided "as is" for informational purposes only, not intended for trading purposes or financial advice.

In addition to the dot plot, Fed Chair Powell mentioned that the Fed had begun to discuss rate cuts. It's important to keep in mind that Powell has also been clear that the Fed could actually hike rates again if inflation were to pick back up. He's also been clear in saying that inflation would need to keep moving lower in order to make rate cuts a reality. As far as this week's Consumer Price Index (CPI) data was concerned, we're on the path, but still far from the destination.



We won't get CPI again until the new year. Moreover, we won't get much by way of other relevant economic data before then either. Combine that with the typical decline in trader participation in late December and it's not unfair to say the jury is pretty much out for the next few weeks. Rates may ebb and flow a bit, but the important decisions are on hold until big-ticket data and more robust participation return after the holiday break.

Subscribe to my newsletter online at: http://housingnewsletters.com/yestodd

Recent Economic Data

Date	Event	Actual	Forecast	Prior
Monday, Dec 11				
11:30AM	3-Yr Note Auction (bl)	50		
Tuesday, Dec 12				
8:30AM	Nov y/y CORE CPI (%)	4%	4%	4%
8:30AM	Nov m/m CORE CPI (%)	0.3%	0.3%	0.2%

Event Importance:

No Stars = Insignificant

∴ Low

Moderate

mportant

★★ Very Important

© 2024 MBS Live, LLC. - This newsletter is a service of MarketNewsletters.com.

The interest rates provided in this newsletter are national averages from independent data sources. Rate/APR terms may differ from those listed above based on the creditworthiness of the borrower. All information provided "as is" for informational purposes only, not intended for trading purposes or financial advice.

Wednesday, Dec 13 7:00AM Dec/08 MBA Purchase Index	149.6		
7,007,11 200,001 127,11 0101000 111007	149.6		
7.00 AM Dec/00 MDA Defilied			144.5
7:00AM Dec/08 MBA Refi Index	445.8		373.3
8:30AM Nov Core Producer Prices MM (%)	0%	0.2%	0%
8:30AM Nov Core Producer Prices YY (%)	2%	2.2%	2.4%
2:00PM Fed Interest Rate Decision	5.5%	5.5%	5.5%
2:00PM FOMC Economic Projections			
2:30PM Fed Press Conference			
Thursday, Dec 14			
8:30AM Nov Import prices mm (%)	-0.4%	-0.8%	-0.8%
8:30AM Dec/09 Jobless Claims (k)	202K	220K	220K
8:30AM Nov Retail Sales (%)	0.3%	-0.1%	-0.1%
Friday, Dec 15			
8:30AM Dec NY Fed Manufacturing	-14.5	2	9.1
9:15AM Nov Industrial Production (%)	0.2%	0.3%	-0.6%
9:45AM Dec S&P Global Services PMI	51.3	50.6	50.8
Monday, Dec 18			
10:00AM Dec NAHB housing market indx	37	36	34
Tuesday, Dec 19			
8:30AM Nov Housing starts number mm (ml)			1.372M
Wednesday, Dec 20		:	
7:00AM Dec/15 MBA Refi Index			
7:00AM Dec/15 MBA Purchase Index	148.7		149.6
10:00AM Nov Existing home sales (ml)	3.82M	3.77M	3.79M
Thursday, Dec 21			
8:30AM Dec Philly Fed Business Index	-10.5	-3	-5.9
8:30AM Q3 GDP (%)	4.9%	5.2%	2.1%
8:30AM Dec/16 Jobless Claims (k)	205K	215K	202K
Friday, Dec 22			
7:30AM Nov Building permits: number (ml)	1.467M		1.498M
8:30AM Nov Core PCE (m/m) (%)	0.1%	0.2%	0.2%
8:30AM Nov Core PCE Inflation (y/y) (%)	3.2%	3.3%	3.5%
8:30AM Nov Durable goods (%)	5.4%	2.2%	-5.4%
10:00AM Nov New Home Sales (ml)	0.59M	0.685M	0.679M
10:00AM Dec U Mich conditions	73.3	74	68.3
10:00AM Dec Consumer Sentiment (ip)	69.7	69.4	61.3
2:00PM Christmas Early Close			
Wednesday, Jan 10			
1:00PM 10-yr Note Auction (bl)	37		

 $\ \odot$ 2024 MBS Live, LLC. - This newsletter is a service of $\ \underline{\mathsf{MarketNewsletters.com.}}$

The interest rates provided in this newsletter are national averages from independent data sources. Rate/APR terms may differ from those listed above based on the creditworthiness of the borrower. All information provided "as is" for informational purposes only, not intended for trading purposes or financial advice.

Read or subscribe to my newsletter online at: http://housingnewsletters.com/yestodd

Date	Event	Actual	Forecast	Prior
Thursday,	Jan 11			
1:00PM	30-Yr Bond Auction (bl)	21		
Wednesday, Jan 17				
1:00PM	20-Yr Bond Auction (bl)	13		

Financial Freedom by Helping Your \$\$ Work For You, So You Don't Have to Work As Hard For Your \$\$.

Our mortgage business is for people that understand that how you structure a mortgage has a significant impact on your wealth plan.

We focus on people who want to understand options & make educated decisions.

Our promise is that by engaging with us you will gain a lifelong resource to help you accumulate wealth.

Todd Gehrke

