Housing News Update



Rich E. BlanchardManaging Director, RICH Home Loans LLC

1550 Wewatta St., 2nd Floor Denver, CO 80202

Office: 720.619.9900 Mobile: 303.328.7047 Fax: 214.975.2874

richblanchard@richhomeloans.com

View My Website

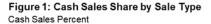
Cash Sales Lowest Since 2007

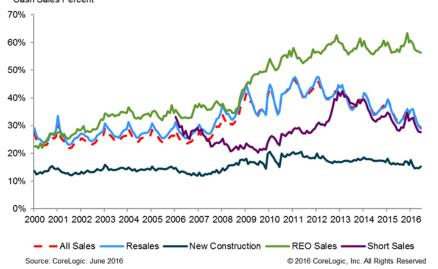
NMLS: 492461

The all-cash share of residential sales **dipped below 30 percent** in June, the **first time** this has happened since 2007. CoreLogic said on Tuesday that cash accounted for 29.3 percent of home sales during the month, a decrease of 2.5 percentage points since June of last year. On a monthly basis those sales were 0.9 percentage points lower than in June.

Cash sales, which prior to the housing crisis averaged about 25 percent per month, **peaked in January 2011** at 46.6 percent. At the current rate of decline CoreLogic estimates cash sales should return to "normal" levels by mid-2018.

Sales of lender-owned real estate (REO) had the largest all-cash share at 56.2 percent however, as those sales now represent only 4.9 percent of all transactions, their all-cash transactions have little impact on the overall statistics. The cash share of resales, which account for 84 percent of the residential market, was 28.9 percent had the largest impact. Short sales and newly constructed homes bought without mortgages at rates of 27.7 percent and 15.2 percent respectively.





National Average Mortgage Rates



	Rate	Change	Points
Mortgage News I	Daily		
30 Yr. Fixed	7.09%	+0.07	0.00
15 Yr. Fixed	6.56%	+0.03	0.00
30 Yr. FHA	6.62%	+0.07	0.00
30 Yr. Jumbo	7.35%	+0.04	0.00
5/1 ARM	7.30%	+0.06	0.00
Freddie Mac			
30 Yr. Fixed	7.02%	-0.42	0.00
15 Yr. Fixed	6.28%	-0.48	0.00
Mortgage Banke	rs Assoc.		
30 Yr. Fixed	7.08%	-0.10	0.63
15 Yr. Fixed	6.61%	+0.01	0.65
30 Yr. FHA	6.89%	-0.03	0.94
30 Yr. Jumbo	7.22%	-0.09	0.58
5/1 ARM Rates as of: 5/17	6.56%	-0.04	0.66

Recent Housing Data

		Value	Change
Mortgage Apps	May 15	198.1	+0.51%
Building Permits	Mar	1.46M	-3.95%
Housing Starts	Mar	1.32M	-13.15%
New Home Sales	Mar	693K	+4.68%
Pending Home Sales	Feb	75.6	+1.75%
Existing Home Sales	Feb	3.97M	-0.75%

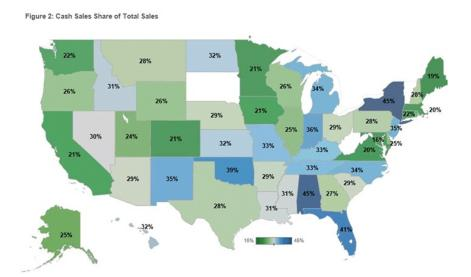
© 2024 MBS Live, LLC. - This newsletter is a service of MarketNewsletters.com.

The interest rates provided in this newsletter are national averages from independent data sources. Rate/APR terms may differ from those listed above based on the creditworthiness of the borrower. All information provided "as is" for informational purposes only, not intended for trading purposes or financial advice.

Source: CoreLogic June 2016

Change

New York had the largest share of cash sales at 45.3 percent, followed by Alabama (44.6 percent), Florida (40.6 percent), and the largest share of cash sales at 45.3 percent, followed by Alabama (44.6 percent), Florida (40.6 percent), and the largest share of cash sales at 45.3 percent, followed by Alabama (44.6 percent), Florida (40.6 percent), and the largest share of cash sales at 45.3 percent, followed by Alabama (44.6 percent), Florida (40.6 percent), and the largest share of cash sales at 45.3 percent, followed by Alabama (44.6 percent), Florida (40.6 percent), and the largest share of cash sales at 45.3 percent, followed by Alabama (44.6 percent), Florida (40.6 percent), and the largest share of cash sales at 45.3 percent, followed by Alabama (44.6 percent), and the largest share of cash sales at 45.3 percent, and the 45.3 percent share of cash sales at 45.3 pe Oklahoma (38.6 percent) and Indiana (35.7 percent). Of the nation's largest 100 Core Based Statistical Areas (CBSAs) measured by population, Detroit had the highest cash sales share at 56.5 percent, followed by five Florida metros, West Palm Beach-Boca Raton (49.3 percent), Miami (47.9 percent), Sarasota-Bradenton, (47.7 percent) and Cape Coral-Fort Myers (46.1 percent).



Expert Advice | Exceptional Service | Flawless Execution

@2016 CoreLogic, Inc. All Rights Reserved

With 27+ years of expertise in mortgage banking you can be confident in my knowledge and abilities to deliver a seamless loan transaction while providing personalized service.

Rich E. Blanchard

