

**Rich E. Blanchard** Managing Director, RICH Home Loans LLC NMLS: 492461 1550 Wewatta St., 2nd Floor Denver, CO 80202

# Highest Rates in Years Raise Questions About Housing in 2017

Just this week, Freddie Mac referred to 2016 as the **best year for housing in a decade** before going on to say that 2017 is up in the air. With rates having risen rapidly to the highest levels in more than 2 years, "up in the air" is an understatement. In fact, forget housing... 2017 is up in the air across the board.

The apex of the financial crisis was the last time the political and economic climate of the country was so fraught with uncertainty. Love him or hate him, market movement suggests **high hopes** for Trump's fiscal policies. Whether or not those policies can possibly justify the growth and inflation suddenly predicted by financial markets will be the **biggest story** of the coming year.

If financial markets could actually be certain of a best-case scenario, rates would already be rising at the **fastest pace in history**. As it stands, the rate spike is merely "one of the fastest" in history. Reason being: the only certainty so far is that 2017's fiscal environment will generally be less friendly for bonds (read: higher rates) and more friendly for stocks. Investors have responded to that certainty as you'd expect them to: Office: 720.619.9900 Mobile: 303.328.7047 Fax: 214.975.2874 richblanchard@richhomeloans.com View My Website

### National Average Mortgage Rates



#### Mortgage News Daily

Jany		
7.09%	+0.07	0.00
6.56%	+0.03	0.00
6.62%	+0.07	0.00
7.35%	+0.04	0.00
7.30%	+0.06	0.00
7.02%	-0.42	0.00
6.28%	-0.48	0.00
	7.09% 6.56% 6.62% 7.35% 7.30% 7.02%	7.09% +0.07   6.56% +0.03   6.62% +0.07   7.35% +0.04   7.30% +0.06   7.02% -0.42

#### Market Data

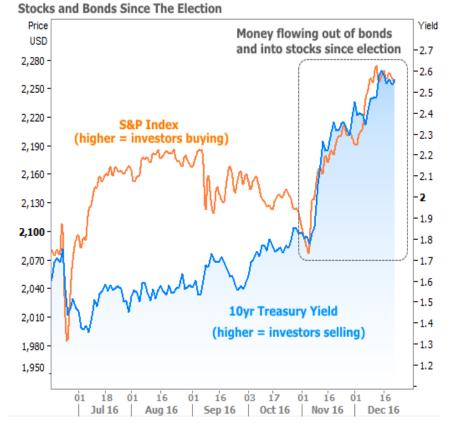
	Price / Yield	Change
MBS UMBS 6.0	100.40	-0.15
MBS GNMA 6.0	100.78	+0.04
10 YR Treasury	4.4223	+0.0454
30 YR Treasury	4.5610	+0.0549
Pricing as of: 5/17 5:59PM EST		

#### **Recent Housing Data**

		Value	Change
Mortgage Apps	May 15	198.1	+0.51%
<b>Building Permits</b>	Mar	1.46M	-3.95%
Housing Starts	Mar	1.32M	-13.15%
New Home Sales	Mar	693K	+4.68%
Pending Home Sales	Feb	75.6	+1.75%
Existing Home Sales	Feb	3.97M	-0.75%
Builder Confidence	Mar	51	+6.25%

© 2024 MBS Live, LLC. - This newsletter is a service of MarketNewsletters.com.

The interest rates provided in this newsletter are national averages from independent data sources. Rate/APR terms may differ from those listed above based on the creditworthiness of the borrower. All information provided "as is" for informational purposes only, not intended for trading purposes or financial advice.



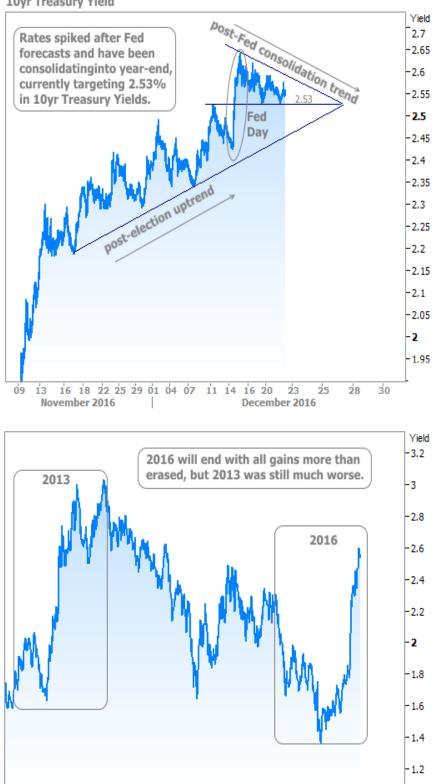
The quick, post-election reallocation between stocks and bonds now looks to have **run its course**. At the very least, it's calming down heading into the end of the year. The net effect for rates is similar to 2013, but with slightly lower outright levels. (NOTE: 10yr Treasury yields are the favored benchmark for longer-term rates like mortgages.)

© 2024 MBS Live, LLC. - This newsletter is a service of MarketNewsletters.com.

The interest rates provided in this newsletter are national averages from independent data sources. Rate/APR terms may differ from those listed above based on the creditworthiness of the borrower. All information provided "as is" for informational purposes only, not intended for trading purposes or financial advice.

Read or subscribe to my newsletter online at: <u>http://housingnewsletters.com/richhomeloans</u>

10yr Treasury Yield



© 2024 MBS Live, LLC. - This newsletter is a service of MarketNewsletters.com.

2014

Q1 Q2 Q3

2013

The interest rates provided in this newsletter are national averages from independent data sources. Rate/APR terms may differ from those listed above based on the creditworthiness of the borrower. All information provided "as is" for informational purposes only, not intended for trading purposes or financial advice.

Q1

2016

Q2

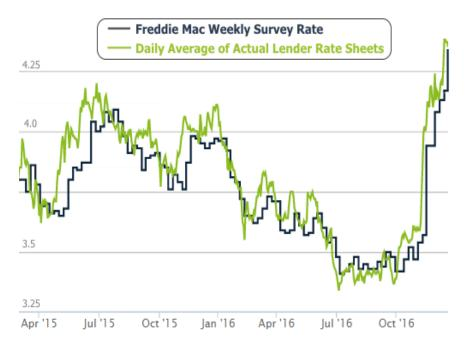
2017

Read or subscribe to my newsletter online at: <u>http://housingnewsletters.com/richhomeloans</u>

Q4 Q1 Q2 Q3 Q4 Q1 Q2 Q3 Q4 Q1 Q2 Q3 Q4

2015

It will take a while for the effects of this rate spike to be widely understood. Case in point, just this week, the nation's most widely-cited source of mortgage rate movement (Freddie Mac's Primary Mortgage Market Survey) finally caught up to reality. This isn't a knock on Freddie--simply evidence that **it takes time** for big developments on the front lines to be reflected in higher-level data.



The scary thing is that Freddie's weekly rate survey is in an **EARLY indicator** compared to the housing data that will ultimately speak to the effects of rising rates. For example, this week's Existing Home Sales data--which covered November--was unfazed, rising to the highest levels **in nearly a decade**.



Existing Home Sales Highest Since Feb 2007

© 2024 MBS Live, LLC. - This newsletter is a service of MarketNewsletters.com.

The interest rates provided in this newsletter are national averages from independent data sources. Rate/APR terms may differ from those listed above based on the creditworthiness of the borrower. All information provided "as is" for informational purposes only, not intended for trading purposes or financial advice.

Read or subscribe to my newsletter online at: http://housingnewsletters.com/richhomeloans

At the very least, it would be fair to expect some deterioration in housing based on 2013's example. By the time we consider that sales were only ever higher during **history's greatest housing bubble** (not to mention more esoteric considerations like the maturity of the economic cycle or waning central bank stimulus), we'd be well within our right to wonder if things will be even worse this time around.

It's **not all doom and gloom** though. Cases could be made that the current labor market leaves the average American in a better position to weather a storm of rising rates than they were in 2013. The point is that until we see how the higher-level data evolves in the coming months, uncertainty over the housing/mortgage market outlook will be a major theme in 2017.

Subscribe to my newsletter online at: http://housingnewsletters.com/richhomeloans

#### **Recent Economic Data**

Date	Event	Actual	Forecast	Prior		
Wednesday, Dec 21						
7:00AM	w/e Mortgage Market Index	407.3		397.5		
7:00AM	w/e Mortgage Refinance Index	1449.4		1407.0		
7:00AM	w/e MBA Purchase Index	232.9		226.7		
10:00AM	Nov Existing home sales (ml)	5.61	5.50	5.60		
Thursday, Dec 22						
8:30AM	Nov Nondefense ex-air (%)	+0.9	0.3	0.2		
8:30AM	Nov Durable goods (%)	-4.6	-4.7	4.6		
8:30AM	Q3 GDP Final (%)	+3.5	3.3	3.2		
8:30AM	w/e Initial Jobless Claims (k)	275	265	254		
8:30AM	w/e Continued jobless claims (ml)	2.036	2.035	2.018		
9:00AM	Oct Monthly Home Price yy (%)	+6.2		6.1		
10:00AM	Nov Consumption, adjusted mm (%)	+0.2	0.3	0.3		
10:00AM	Nov Personal income mm (%)	0.0	0.3	0.6		
10:00AM	Nov Core PCE price index yy (%)	+1.6		1.7		
Friday, Dec	23					
10:00AM	Nov New home sales-units mm (ml)	0.592	0.575	0.563		
Tuesday, D	ec 27					
9:00AM	Oct CaseShiller 20 mm SA (%)	+0.6	0.5	0.4		
10:00AM	Dec Consumer confidence	113.7	109.0	107.1		
Wednesday, Dec 28						
10:00AM	Nov Pending homes index	107.3		110.0		
Friday, Dec 30						
9:45AM	Dec Chicago PMI	54.6	57.0	57.6		

### **Event Importance:**

No Stars = Insignificant Low Moderate Important Very Important

© 2024 MBS Live, LLC. - This newsletter is a service of MarketNewsletters.com.

The interest rates provided in this newsletter are national averages from independent data sources. Rate/APR terms may differ from those listed above based on the creditworthiness of the borrower. All information provided "as is" for informational purposes only, not intended for trading purposes or financial advice.

Read or subscribe to my newsletter online at: http://housingnewsletters.com/richhomeloans

2

# Expert Advice | Exceptional Service | Flawless Execution

With 27+ years of expertise in mortgage banking you can be confident in my knowledge and abilities to deliver a seamless loan transaction while providing personalized service.



 $\ensuremath{\mathbb{C}}$  2024 MBS Live, LLC. - This newsletter is a service of  $\underline{\mathsf{MarketNewsletters.com}}$  .

The interest rates provided in this newsletter are national averages from independent data sources. Rate/APR terms may differ from those listed above based on the creditworthiness of the borrower. All information provided "as is" for informational purposes only, not intended for trading purposes or financial advice.