

#### Mark A. Simon

Vice President, United American Mortgage NMLS #286568 3198-F Airport Loop Costa Mesa, CA 92626 Mobile: 949-246-5880 mark@markformortgage.net

View My Website

# Reasonably Resilient Rates Waiting to See Wednesday's Inflation Data

Data dependent... That's a phrase that is all too prevalent in financial markets and among members of the Federal Reserve. It refers to the fact that economic data will guide the future path of interest rate decisions.

While rates always depend on data, the data outlook isn't always as uncertain as it has been in the past few years. At times, we've been waiting for inflation and job growth to stop surging. At other times, we've been waiting for them to confirm a move in the other direction. Either way, there are a few reports that financial markets watch more closely than others and this week's jobs report is one of the best examples.

When job growth is higher than expected, the default reaction is for rates to move higher. The bigger the "beat" (which refers to the actual job count versus the median forecast among multiple economists), the bigger the rate jump tends to be, on average.

With that in mind, Friday's payroll count of 303k versus a median forecast of 200k was a big beat! Moreover, it continues a recent trend of labor market resilience that rates should find troubling. Specifically, rather than return to pre-covid averages, monthly job counts have leveled-off and bounced early.

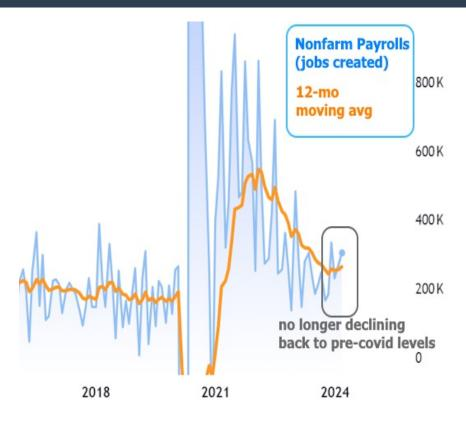
#### National Average Mortgage Rates



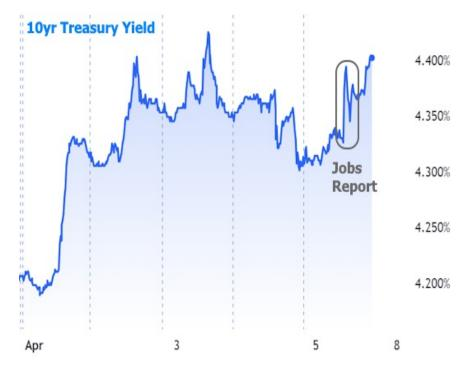
	Rate	Change	Points
Mortgage News I	Daily		
30 Yr. Fixed	7.09%	+0.07	0.00
15 Yr. Fixed	6.56%	+0.03	0.00
30 Yr. FHA	6.62%	+0.07	0.00
30 Yr. Jumbo	7.35%	+0.04	0.00
5/1 ARM	7.30%	+0.06	0.00
Freddie Mac			
30 Yr. Fixed	7.02%	-0.42	0.00
15 Yr. Fixed	6.28%	-0.48	0.00
Rates as of: 5/17			

#### **Recent Housing Data**

		Value	Change
Mortgage Apps	May 15	198.1	+0.51%
Building Permits	Mar	1.46M	-3.95%
Housing Starts	Mar	1.32M	-13.15%
New Home Sales	Mar	693K	+4.68%
Pending Home Sales	Feb	75.6	+1.75%
Existing Home Sales	Feb	3.97M	-0.75%
Builder Confidence	Mar	51	+6.25%



It was no surprise to see bonds lose ground and rates move higher, but the size of rate increase is much more curious. In terms of 10yr Treasury yields, the most widely followed benchmark for longer-term rates, it wasn't remotely close to being the biggest move of the week.

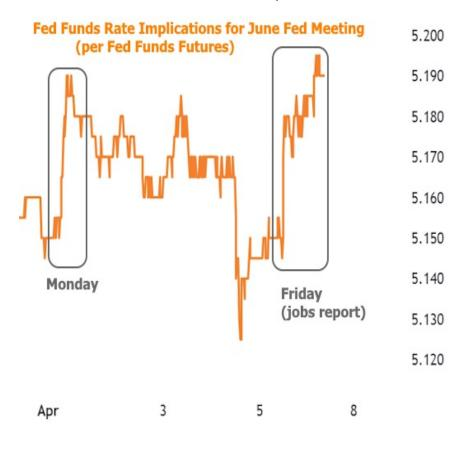


The big move on Monday was complicated, but it was only partially driven by economic data. That begs the question: if rates are data dependent, why didn't the jobs report do more damage?

© 2024 MBS Live, LLC. - This newsletter is a service of MarketNewsletters.com.

The interest rates provided in this newsletter are national averages from independent data sources. Rate/APR terms may differ from those listed above based on the creditworthiness of the borrower. All information provided "as is" for informational purposes only, not intended for trading purposes or financial advice.

One thing to consider is that the reaction to the jobs data did, in fact, leave the bond market at the worst levels of the week, even if it didn't cause the biggest spike. Moreover, 10yr Treasuries are only one benchmark to consider. There was much more relative movement in Fed Rate Cut expectations which decreased at the fastest pace of the week.



The other major counterpoint is that while the jobs report is certainly big, next week's Consumer Price Index (CPI) is bigger. It's not unreasonable to consider that markets are waiting to trade the full reaction to this week's data until they see how CPI comes in next week.

One silver lining is that mortgage rates had a slightly better week than Treasury yields and have generally been outperforming since February. The average 30yr fixed rate has moved up by less than 0.40% from Feb 1, 2024 while 10yr yields have moved up more than 0.50% over the same time.



Subscribe to my newsletter online at: http://housingnewsletters.com/marksimon

#### **Recent Economic Data**

Date	Event	Actual	Forecast	Prior	
Monday, Apr 01					
9:45AM	Mar S&P Global Manuf. PMI	51.9		52.2	
10:00AM	Mar ISM Mfg Prices Paid	55.8	52.7	52.5	
10:00AM	Mar ISM Manufacturing PMI	50.3	48.4	47.8	
Tuesday, Apr 02					
10:00AM	Feb USA JOLTS Job Openings	8.756M	8.75M	8.863M	
Wednesday, Apr 03					
7:00AM	Mar/29 MBA Purchase Index	145.6		145.7	
7:00AM	Mar/29 MBA Refi Index	453.5		460.9	
8:15AM	Mar ADP jobs (k)	184K	148K	140K	
9:45AM	Mar S&P Global Services PMI	51.7		52.3	
10:00AM	Mar ISM N-Mfg PMI	51.4	52.7	52.6	
10:00AM	Mar ISM Services Prices	53.4		58.6	
Thursday, Apr 04					
8:30AM	Mar/30 Jobless Claims (k)	221K	214K	210K	

### **Event Importance:**

No Stars = Insignificant

☆ Low

 ★ Moderate

★ Important

★★ Very Important

© 2024 MBS Live, LLC. - This newsletter is a service of MarketNewsletters.com.

The interest rates provided in this newsletter are national averages from independent data sources. Rate/APR terms may differ from those listed above based on the creditworthiness of the borrower. All information provided "as is" for informational purposes only, not intended for trading purposes or financial advice.

Date	Event	Actual	Forecast	Prior	
Friday, Ap	Friday, Apr 05				
8:30AM	Mar Non Farm Payrolls	303K	200K	275K	
8:30AM	Mar Unemployment rate mm (%)	3.8%	3.9%	3.9%	
Wednesda	Wednesday, Apr 10				
8:30AM	Mar y/y CORE CPI (%)	3.8%	3.7%	3.8%	
8:30AM	Mar m/m CORE CPI (%)	0.4%	0.3%	0.4%	
2:00PM	FOMC Minutes				
Thursday,	Thursday, Apr 11				
8:30AM	Mar Core Producer Prices MM (%)	0.2%	0.2%	0.3%	
8:30AM	Mar Core Producer Prices YY (%)	2.4%	2.3%	2%	
8:30AM	Apr/06 Jobless Claims (k)	211K	215K	221K	
Friday, Apr 12					
8:30AM	Mar Import prices mm (%)	0.4%	0.3%	0.3%	
8:30AM	Mar Export prices mm (%)	0.3%	0.3%	0.8%	
10:00AM	Apr Consumer Sentiment (ip)	77.9	79	79.4	

## Ask me about Advance Approval

Mark A. Simon

