

Kevin Litwicki - NMLS # 289959

Sr. Mortgage Advisor, Stampfli Mortgage LLC NMLS # 1598803 303 S. Main Street Verona, WI 53593 Office: 608-572-7522 Fax: 888-988-0013

kevin@stampflimortgage.com

View My Website

Housing is Normalizing, Not Dying; Nice Rate Rebound After Last Week's Rout

In 2020 and 2021, housing boomed and rates plummeted at a pace that many considered to be **unsustainable**. 2022's role is to take things back in the other direction.

In other words, things are "normalizing" after a period of frenzied movement. The normalization process can seem scary in cases where the thing being normalized was exceptionally big, different, and fast. It's safe to say that housing demand, home prices and rates were all moving in a manner that could easily be described as big, different, and fast.

As we watch the normalization process unfold, it's fair to wonder if it's a sign of more dire developments. After all, mortgage rates skyrocketed well into the 6% range last week as markets braced for impact from the Fed's policy announcement. At the time, we were hopeful that we'd just seen the **highest rates of the year**. This week only added to those hopes.

If you happened to see other news this week that suggested **HIGHER** mortgage rates, rest assured, that news is **dated**. Even if it had a release date as recent as June 23rd, it almost certainly draws on Freddie Mac's weekly mortgage rate survey which tends to capture rate movement at the beginning of the week only to report it on Thursday morning.

When we examine actual daily averages, we can see that Tuesday's rates weren't very different from last Friday's, but the following two days saw huge improvements before pulling back just slightly on Friday.

National Average Mortgage Rates



	Rate	Change	Points			
Mortgage News Daily						
30 Yr. Fixed	7.28%	-0.09	0.00			
15 Yr. Fixed	6.75%	-0.07	0.00			
30 Yr. FHA	6.70%	-0.12	0.00			
30 Yr. Jumbo	7.48%	-0.07	0.00			
5/1 ARM	7.35%	-0.07	0.00			
Freddie Mac						
30 Yr. Fixed	7.22%	-0.22	0.00			
15 Yr. Fixed	6.47%	-0.29	0.00			
Rates as of: 5/3						

Market Data

	Price / Yield	Change
MBS UMBS 6.0	100.09	+0.31
MBS GNMA 6.0	101.03	+0.29
10 YR Treasury	4.5138	-0.0657
30 YR Treasury	4.6711	-0.0579

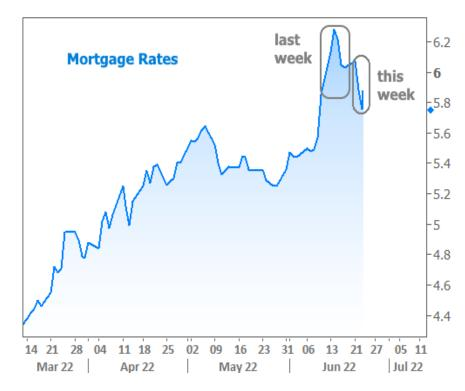
Pricing as of: 5/3 5:04PM EST

Recent Housing Data

		Value	Change
Mortgage Apps	Apr 24	196.7	-2.67%
Building Permits	Mar	1.46M	-3.95%
Housing Starts	Mar	1.32M	-13.15%
New Home Sales	Mar	693K	+4.68%
Pending Home Sales	Feb	75.6	+1.75%
Existing Home Sales	Feb	3.97M	-0.75%
Builder Confidence	Mar	51	+6.25%

© 2024 MBS Live, LLC. - This newsletter is a service of MarketNewsletters.com.

The interest rates provided in this newsletter are national averages from independent data sources. Rate/APR terms may differ from those listed above based on the creditworthiness of the borrower. All information provided "as is" for informational purposes only, not intended for trading purposes or financial advice.



The larger-than-normal size of the improvements has to do with the way mortgage rates are determined. This is a complex topic, so feel free to skip the next two paragraphs if you don't care about the "WHY."

Mortgages essentially turn into bonds, and those bonds dictate the rates lenders can offer. Mortgages can only be placed into certain bonds, depending on the rates of the underlying loans. One of these bonds, for instance, can take loans with rates of 5.25% to 6.125%. That means the value of a 6.25% loan would be determined by the next higher bond. If investors place a premium on the lower bond (as they might in an environment where there's some hope that rates have topped out), a lender can actually make more money selling a 6.125% loan than a 6.25% loan.

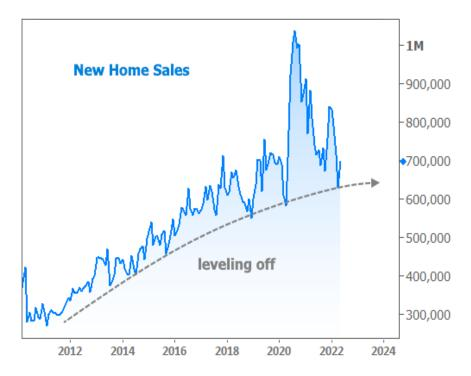
This is the sort of thing happening on many lenders' rate sheets right now, and it means that it only takes a moderate improvement in the bond market for a lender to be able to offer a significantly lower rate. In some cases, this could involve a borrower paying points, but if you've been averse to that idea in the past, just be aware that now is one of the most logical times to at least see how much lower a point could bring your rate quote.

In more stable times, **1 point** is usually good for a reduction of **0.25% in rate**. Right now, however, it's common to see a 0.50% drop, assuming the starting point was 6.25% or higher. By this same rationale, if the mortgage bond market improves by 1 point during more normal times, rate quotes would drop 0.25%, but right now, that same market improvement can result in a 0.50% drop.

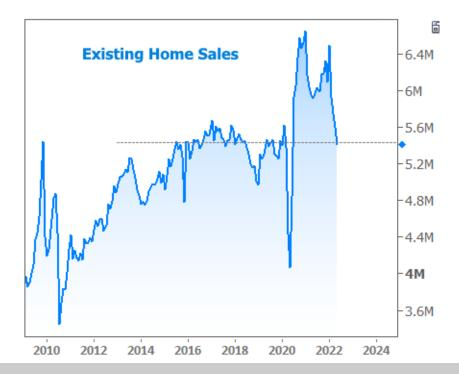
From here, we can continue holding out hope that last week represented the **peak fear** when it comes to inflation and the Fed's policy response. Unless some new narrative takes hold, that peak should align with a peak in interest rates. But as we noted last week, this only remains true to the extent that economic data confirms inflation is leveling off.

Several economic reports contributed to that notion this week with the most notable being a drop in consumer inflation expectations on Friday. Before that data from purchasing managers showed decelerating prices and slower growth (both good for rates).

In terms of housing-specific data this week, it was a mixed bag. The biggest surprise came on Friday in the New Home Sales data. Not only was the previous month (April) revised higher, but the newly reported month (May) crushed expectations. The median forecast among economists called for an annual pace of 588k, but the actual number came in at 696k. Between the revision and the jump in the current data, the new home sales look like they're in less of a "volatile reversal" and more of a "gradual leveling off." One might even call it a normalization...



New homes are only a fraction of the market compared to existing homes. Earlier in the week, the National Association of Realtors (NAR) release May's existing home sales data. While it was sharply lower versus April, this drop was **almost perfectly in line** with forecasts. Feel free to call this a volatile reversal if you like, but one that merely restores existing home sales to what were considered to be strong levels before covid.



© 2024 MBS Live, LLC. - This newsletter is a service of MarketNewsletters.com.

The interest rates provided in this newsletter are national averages from independent data sources. Rate/APR terms may differ from those listed above based on the creditworthiness of the borrower. All information provided "as is" for informational purposes only, not intended for trading purposes or financial advice.

Read or subscribe to my newsletter online at: http://housingnewsletters.com/kevinlitwicki

Subscribe to my newsletter online at: http://housingnewsletters.com/kevinlitwicki

Recent Economic Data

Date	Event	Actual	Forecast	Prior		
Tuesday, Jun 21						
10:00AM	May Existing home sales (ml)	5.41	5.40	5.61		
10:00AM	May Exist. home sales % chg (%)	-3.4		-2.4		
Wednesday, Jun 22						
7:00AM	w/e MBA Purchase Index	242.8		225.0		
7:00AM	w/e MBA Refi Index	712.7		735.5		
9:30AM	Powell Senate Testimony					
Thursday, Jun 23						
8:30AM	w/e Jobless Claims (k)	229	227	229		
9:45AM	Jun Markit Services PMI	51.6	53.5	53.4		
9:45AM	Jun Markit Manuf. PMI	52.4	56.0	57.0		
9:45AM	Jun Markit Composite PMI	51.2		53.6		
Friday, Jun 24						
10:00AM	Jun Sentiment: 1y Inflation (%)	5.3		5.4		
10:00AM	May New Home Sales (ml)	0.696	0.588	0.591		
10:00AM	Jun Consumer Sentiment (ip)	50.0	50.2	50.2		
10:00AM	Jun Sentiment: 5y Inflation (%)	3.1		3.3		
10:00AM	May New Home Sales (%) (%)	10.7		-16.6		

Event Importance:

No Stars = Insignificant

☆ Low

Moderate

mportant

★★ Very Important

All Your Mortgage Needs, Professionally Delivered with a Personal Touch

Whether you're a first-time homebuyer hoping to navigate the process of buying a home so that it is a fun and anxiety-free process or a homeowner looking for refinance options that deliver more freedom and flexibility, I can help you analyze your current situation and find money saving options. With expertise in all areas of mortgage and financing, my hope is that once I become your mortgage partner, I'll stay your mortgage partner. With clients from A to Z, files never leave my hands or my desk. From start to finish, every step of the way, my goal is to keep the lines of communication open, provide complete and attentive service, and ensure the most seamless and satisfactory process possible.

Kevin Litwicki - NMLS # 289959

