

Kevin Litwicki - NMLS # 289959

Sr. Mortgage Advisor, Stampfli Mortgage LLC NMLS # 1598803 303 S. Main Street Verona, WI 53593 Office: 608-572-7522 Fax: 888-988-0013

kevin@stampflimortgage.com

View My Website

One-Two Punch: FHA Cut Reversed and Rates Move Higher

What a difference a week makes--especially for certain borrowers in the process of obtaining an FHA loan! Not only will they see the same rising rates that affected all loans this week, but they'll also give up the benefit from the recently-announced cut in FHA mortgage-insurance premiums (MIP).

Last week's newsletter discussed the FHA MIP cut in detail. In short, it amounted to **instant savings** equivalent to an interest rate reduction of roughly 0.375% for most FHA borrowers. The cut was to go in effect for loans closing on or after Jan 27th.

There was speculation that the incoming Secretary for Housing and Urban Development (HUD) might review and rescind the change, but nothing concrete. Then, at the beginning of this week, **rumors circulated** that the Trump administration would be rolling back several of Obama's most recent executive orders and that the MIP cut would be included.

Scarcely an hour after the inauguration, HUD released an updated Mortgagee Letter (a weird term for their periodic guideline/policy updates) making it official. The MIP cut is on hold indefinitely. Even borrowers who were quoted the new, lower premium will be forced to pay the old rate.

All hope is not lost though. The new letter states: "more analysis and research are deemed necessary to assess future adjustments while also considering potential market conditions in an ever-changing global economy that could impact our efforts." Whether or not that means "don't hold your breath" remains to be seen.

On a final note, there's been chatter suggesting the cut was **politically motivated**. On that topic, it's worth noting that the cut was executed in substantially similar fashion to the early 2015 cut. **Both** were preceded by a favorable actuarial report in November, and both were announced around the same time in January. There is no recent precedent for an MIP change being on the table days before the inauguration of a president that might seek to reverse it, so any claims of political motivation can't be confirmed or denied.

In addition to the MIP cut evaporating, mortgage **rates rose quickly** this week. Freddie Mac's weekly rate survey (which unfortunately tends to be a "Tuesday over Tuesday" survey) suggests rates **fell** to 3-week lows. But when we include the rest of the week (Wed and Thu were rough!), rates are actually

National Average Mortgage Rates



	Rate	Change	Points				
Mortgage News Daily							
30 Yr. Fixed	7.39%	+0.01	0.00				
15 Yr. Fixed	6.83%	+0.01	0.00				
30 Yr. FHA	6.87%	+0.01	0.00				
30 Yr. Jumbo	7.58%	0.00	0.00				
5/1 ARM	7.40%	0.00	0.00				
Freddie Mac							
30 Yr. Fixed	7.10%	-0.34	0.00				
15 Yr. Fixed	6.39%	-0.37	0.00				
Rates as of: 4/24							

Market Data

	Price / Yield	Change
MBS UMBS 6.0	99.42	-0.19
MBS GNMA 6.0	100.23	-0.17
10 YR Treasury	4.6495	+0.0481
30 YR Treasury	4.7832	+0.0539

Recent Housing Data

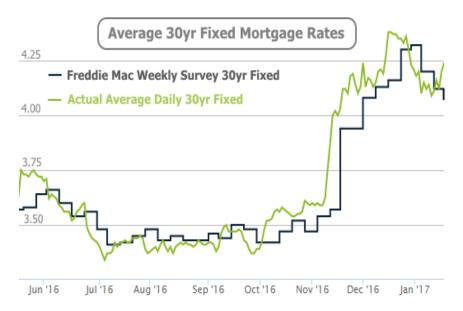
Pricing as of: 4/24 12:16PM EST

		Value	Change
Mortgage Apps	Apr 17	202.1	+3.27%
Building Permits	Mar	1.46M	-3.95%
Housing Starts	Mar	1.32M	-13.15%
New Home Sales	Feb	662K	+0.15%
Pending Home Sales	Feb	75.6	+1.75%
Existing Home Sales	Feb	3.97M	-0.75%
Builder Confidence	Mar	51	+6.25%

© 2024 MBS Live, LLC. - This newsletter is a service of MarketNewsletters.com.

The interest rates provided in this newsletter are national averages from independent data sources. Rate/APR terms may differ from those listed above based on the creditworthiness of the borrower. All information provided "as is" for informational purposes only, not intended for trading purposes or financial advice.

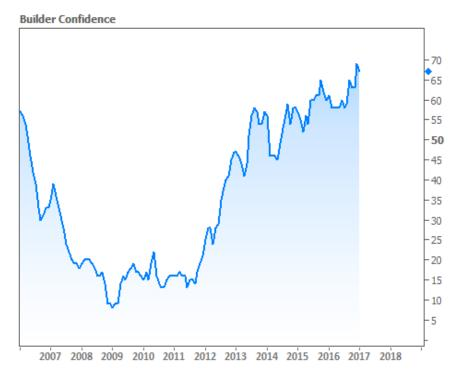
at the highest levels of the year.



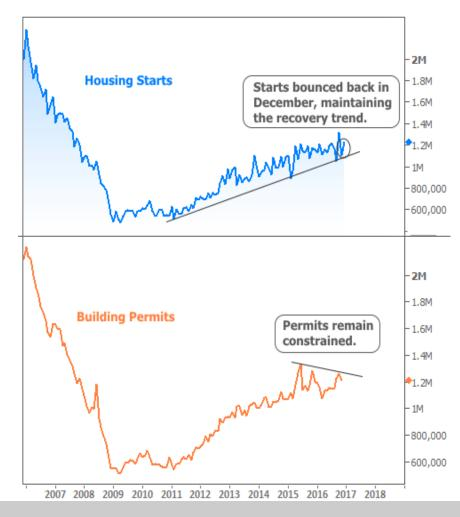
If you're interested in following the **bigger picture trends** in rates, take a look at the following chart of 10yr yields (the best benchmark for momentum in longer-term rates like mortgages). Yields are thankfully still under the late-December ceiling, but they've broken above the 2.43% level which had been holding firm for several weeks. 2.52% is the next key level to watch. It held firm through the end of the week. A more dire scenario would be a break above 2.62%. If that happens, 2013's precedent shows us the sort of "aftershock" that's possible.



For all of the hurdles faced by housing and mortgage markets this week, a Fannie Mae report reminds us that **housing will survive** in 2017. Those broader sentiments were echoed in several pieces of data this week. For example, Builder Confidence--although lower--remains in great shape overall, and very close to recovery highs.



Housing Starts and Building Permits also put in a decent showing this week. Although the trend in builders filing for permits remains constrained, the **trend is positive** when it comes to construction actually beginning (aka, a "housing start").



© 2024 MBS Live, LLC. - This newsletter is a service of MarketNewsletters.com.

The interest rates provided in this newsletter are national averages from independent data sources. Rate/APR terms may differ from those listed above based on the creditworthiness of the borrower. All information provided "as is" for informational purposes only, not intended for trading purposes or financial advice.

Read or subscribe to my newsletter online at: http://housingnewsletters.com/kevinlitwicki

Subscribe to my newsletter online at: http://housingnewsletters.com/kevinlitwicki

Recent Economic Data

Date	Event	Actual	Forecast	Prior	
Tuesday, Jan 17					
8:30AM	Jan NY Fed manufacturing	+6.5	8.50	9.00	
Wednesday, Jan 18					
7:00AM	w/e Mortgage Market Index	382.2		379.2	
7:00AM	w/e Mortgage Refinance Index	1263.2		1182.3	
7:00AM	w/e MBA Purchase Index	229.4		241.9	
8:30AM	Dec Core CPI yy, nsa (%)	+2.2	2.2	2.1	
8:30AM	Dec CPI mm, sa (%)	+0.3	0.3	0.2	
9:15AM	Dec Industrial output mm (%)	+0.8	0.6	-0.4	
9:15AM	Dec Capacity utilization mm (%)	75.5	75.4	75.0	
10:00AM	Jan NAHB housing market indx	67	69	70	
Thursday,	Jan 19				
8:30AM	Dec Housing starts number mm (ml)	1.226	1.200	1.090	
8:30AM	Dec Build permits: change mm (%)	-0.2		-3.8	
8:30AM	Jan Philly Fed Business Index	23.6	15.8	21.5	
8:30AM	w/e Initial Jobless Claims (k)	234	245	247	
Tuesday, Jan 24					
10:00AM	Dec Existing home sales (ml)	5.49	5.52	5.61	
Wednesda	y, Jan 25				
7:00AM	w/e Mortgage Market Index	397.4		382.2	
Thursday,	Jan 26				
10:00AM	Dec New home sales-units mm (ml)	0.536	0.588	0.592	
Friday, Jan	27				
8:30AM	Q4 GDP Advance (%)	+1.9	2.2	3.5	
8:30AM	Dec Durable goods (%)	-0.4	2.6	-4.5	
10:00AM	Jan U Mich Sentiment Final (ip)	98.5	98.1	98.1	

Event Importance:

No Stars = Insignificant

☆ Low

Moderate

★ Important

★★ Very Important

All Your Mortgage Needs, Professionally Delivered with a Personal Touch

Whether you're a first-time homebuyer hoping to navigate the process of buying a home so that it is a fun and anxiety-free process or a homeowner looking for refinance options that deliver more freedom and flexibility, I can help you analyze your current situation and find money saving options. With expertise in all areas of mortgage and financing, my hope is that once I become your mortgage partner, I'll stay your mortgage partner. With clients from A to Z, files never leave my hands or my desk. From start to finish, every step of the way, my goal is to keep the lines of communication open, provide complete and attentive service, and ensure the most seamless and satisfactory process possible.

Kevin Litwicki - NMLS # 289959

