

Kevin Litwicki - NMLS # 289959

Sr. Mortgage Advisor, Stampfli Mortgage LLC NMLS # 1598803 303 S. Main Street Verona, WI 53593 Office: 608-572-7522 Fax: 888-988-0013

kevin@stampflimortgage.com

View My Website

Jury Still Out on Rising Rates and Housing Downturn

By most measures the housing market has been **improving consistently** since at least 2010. Some would say that the pervasiveness of the improvement was only made possible by the housing crisis setting such a low starting point, but that's neither here nor there.

What matters is whether housing is merely leveling-off after a solid run or if we're actually turning a corner. Data has been mixed in that regard. The week's most candid assessment came from Fannie Mae, who came right out and said that housing was off to a softer start in 2016.

When it comes to reasons behind the softness, a theme is emerging: "it's not the economy." In fact, Fannie notes a consistently smaller percentage of the population who says it's a "bad time to buy" based on the economy. Rather, the key issue is affordability.

Prices continue rising faster than wage growth can keep up in many areas of the country. RealtyTrac notes that the percentage of counties where affordability is worse than it was in 2005 **rose from 2 percent to 9 percent** over the past year. And in discussing the weakness in Existing Home Sales, NAR points out that the persistently low inventory levels are doing nothing to help prices.

Affordability might not be such a hot button issue right now if it weren't for mortgage rates being in the high 3 percent range. This is historically low, of course, and if this is the best that housing can do with these rates, we can all well imagine that numbers would only be weaker if rates were in the 4's or 5's.

While we're not skyrocketing into that territory any time soon, the **jury is still out** on rates' better days being behind us for now. The first 2 weeks in March were brutal, but then last week helped to undo some of that damage. In the most recent week, rates failed to capitalize on last week's momentum, leaving the bigger picture in limbo to some extent.

Rates have been keeping an eye on other markets, after having enjoyed such a strong run in the first part of the year thanks to **weakness in stocks and oil**. Much of the recent rate rise can be traced back to resilience in those other markets, but those markets are also saying the jury is out.

National Average Mortgage Rates



	Rate	Change	Points
Mortgage News I	Daily		
30 Yr. Fixed	7.39%	+0.01	0.00
15 Yr. Fixed	6.83%	+0.01	0.00
30 Yr. FHA	6.87%	+0.01	0.00
30 Yr. Jumbo	7.58%	0.00	0.00
5/1 ARM	7.40%	0.00	0.00
Freddie Mac			
30 Yr. Fixed	7.10%	-0.34	0.00
15 Yr. Fixed	6.39%	-0.37	0.00
Rates as of: 4/24			

Market Data

	Price / Yield	Change
MBS UMBS 6.0	99.44	-0.18
MBS GNMA 6.0	100.25	-0.15
10 YR Treasury	4.6119	+0.0105
30 YR Treasury	4.7351	+0.0058

Pricing as of: 4/24 5:02PM EST

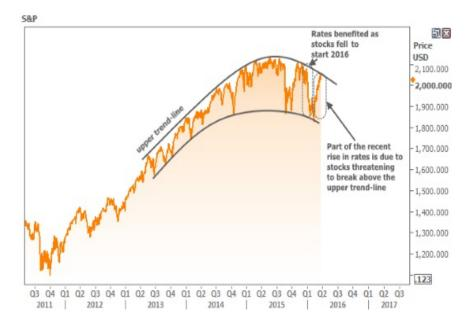
Recent Housing Data

		Value	Change
Mortgage Apps	Apr 24	196.7	-2.67%
Building Permits	Mar	1.46M	-3.95%
Housing Starts	Mar	1.32M	-13.15%
New Home Sales	Mar	693K	+4.68%
Pending Home Sales	Feb	75.6	+1.75%
Existing Home Sales	Feb	3.97M	-0.75%
Builder Confidence	Mar	51	+6.25%

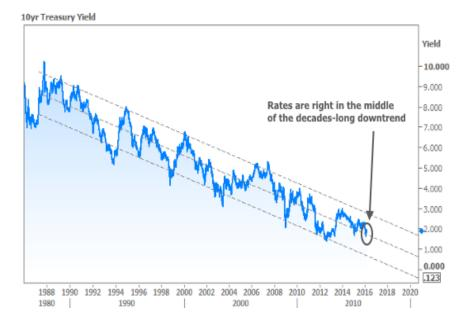
© 2024 MBS Live, LLC. - This newsletter is a service of MarketNewsletters.com.

The interest rates provided in this newsletter are national averages from independent data sources. Rate/APR terms may differ from those listed above based on the creditworthiness of the borrower. All information provided "as is" for informational purposes only, not intended for trading purposes or financial advice.

For instance, the following chart shows a trend in stocks that has largely been helpful for mortgage rates. Notice how **stocks recovered at the same time** that rates have been moving higher, but without actually breaking outside the trend boundaries.



This isn't just a short term consideration. Even in the much broader context of the **decades-long trend toward lower rates**, current levels are very close to the middle of the road. The following chart contains 10yr Treasury yields (which tend to move in concert with mortgage rates) going back to 1986. The line in the middle is a simple regression line (meaning half of those days are above and half are below).



There is **both hope and caution** in this chart. On a hopeful note, if the trend continues, we'll see all-time low rates in the next few years. On a cautionary note, even if the trend ultimately continues, rates could go much higher before breaking that upper line.

Subscribe to my newsletter online at: http://housingnewsletters.com/kevinlitwicki

© 2024 MBS Live, LLC. - This newsletter is a service of MarketNewsletters.com.

The interest rates provided in this newsletter are national averages from independent data sources. Rate/APR terms may differ from those listed above based on the creditworthiness of the borrower. All information provided "as is" for informational purposes only, not intended for trading purposes or financial advice.

Read or subscribe to my newsletter online at: http://housingnewsletters.com/kevinlitwicki

Recent Economic Data

Date	Event	Actual	Forecast	Prior		
Monday, Mar 21						
10:00AM	Feb Existing home sales (ml)	5.08	5.32	5.47		
10:00AM	Feb Exist. home sales % chg (%)	-7.1	-2.8	0.4		
Wednesday, Mar 23						
7:00AM	w/e Mortgage Refinance Index	1845.4		1940.3		
7:00AM	w/e MBA Purchase Index	224.0		226.3		
10:00AM	Feb New home sales-units mm (ml)	0.512	0.510	0.494		
10:00AM	Feb New home sales chg mm (%)	+2.0	3.2	-9.2		
Thursday, I	Mar 24					
8:30AM	w/e Jobless claims 4-wk avg (k)	259.75		268.00		
8:30AM	w/e Continued jobless claims (ml)	2.179	2.210	2.235		
8:30AM	w/e Initial Jobless Claims (k)	265	265	265		
8:30AM	Feb Durable goods (%)	-2.8	-2.9	4.7		
Friday, Ma	r 25					
12:00AM	Good Friday					
Monday, M	1ar 28					
8:30AM	Feb Core PCE price index mm (%)	+0.1	0.2	0.3		
8:30AM	Feb PCE price index mm (%)	-0.1		0.1		
8:30AM	Feb Personal consump real mm (%)	+0.2		0.4		
10:00AM	Feb Pending homes index	109.1		106.0		
Tuesday, M	1ar 29					
9:00AM	Jan CaseShiller 20 mm SA (%)	+0.8	0.7	0.8		
10:00AM	Mar Consumer confidence	96.2	94.0	92.2		
Wednesda	y, Mar 30					
8:15AM	Mar ADP National Employment (k)	200.0	194	214		
Thursday, I	Mar 31	· ·				
9:45AM	Mar Chicago PMI	53.6	50.0	47.6		
Friday, Apı	01		,			
8:30AM	Mar Unemployment rate mm (%)	5.0	4.9	4.9		
8:30AM	Mar Private Payrolls (k)	+195	197	230		
8:30AM	Mar Non-farm payrolls (k)	+215	205	242		
10:00AM	Mar ISM Mfg Prices Paid	51.5	42.0	38.5		
10:00AM	Feb Construction spending (%)	-0.5	0.1	1.5		

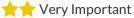
Event Importance:

No Stars = Insignificant

☆ Low

Moderate

Important



All Your Mortgage Needs, Professionally Delivered with a Personal Touch

Whether you're a first-time homebuyer hoping to navigate the process of buying a home so that it is a fun and anxiety-free process or a homeowner looking for refinance options that deliver more freedom and flexibility, I can help you analyze your current situation and find money saving options. With expertise in all areas of mortgage and financing, my hope is that once I become your mortgage partner, I'll stay your mortgage partner. With clients from A to Z, files never leave my hands or my desk. From start to finish, every step of the way, my goal is to keep the lines of communication open, provide complete and attentive service, and ensure the most seamless and satisfactory process possible.

Kevin Litwicki - NMLS # 289959

