

## **Dennis Vo**

Vice President, Top 1% Mortgage Originator in America, CMG Home Loans NMLS# 202984 (www.nmlsconsumeraccess.org) CMG 2136 NW 1st Ave Suite 200 Miami, FL 33127

# Calm Week to End Not-So-Calm Year

While this week was uneventful and while 2022 was more volatile in terms of movement in the housing/mortgage market, we can still reflect on 2023 as a year of extremes.

Incidentally, that thesis is supported by some of the only economic data released this week. Pending Home Sales came out perfectly unchanged from last month, but still at the lowest levels in a long time (not counting the 2020 lockdowns). Note that most of the move down to these lows occurred in 2022, before extending just a bit more in 2023.



It's a similar story for interest rates. 2022 was marked by the largest change in mortgage rates in a single year since 1981, but 2023 took the outright levels just a bit higher.

Mobile: 713-725-4649 dennis@dvohomeloans.com View My Website

30 Yr. Jumbo

Freddie Mac 30 Yr. Fixed

15 Yr. Fixed

Rates as of: 5/17

5/1 ARM

## National Average Mortgage Rates



7.35%

7.30%

7.02%

6.28%

+0.04

+0.06

-0.42

-0.48

0.00

0.00

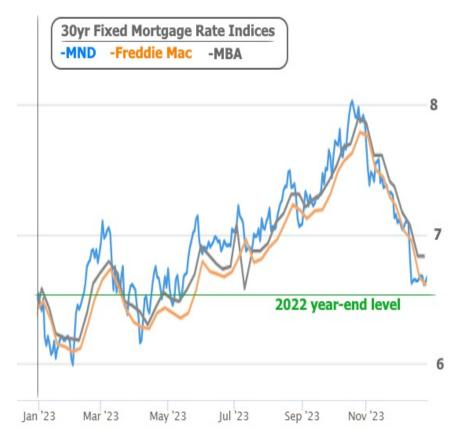
0.00

0.00

The interest rates provided in this newsletter are national averages from independent data sources. Rate/APR terms may differ from those listed above based on the creditworthiness of the borrower. All information provided "as is" for informational purposes only, not intended for trading purposes or financial advice.



On a more hopeful note, 2023 may end up being remembered not only for the extremes, but also by the start of the potential shift in rates and housing metrics. Strikingly, by the end of the year, mortgage rates nearly made it back to levels seen at the end of 2022.



© 2024 MBS Live, LLC. - This newsletter is a service of <u>MarketNewsletters.com</u>.

The interest rates provided in this newsletter are national averages from independent data sources. Rate/APR terms may differ from those listed above based on the creditworthiness of the borrower. All information provided "as is" for informational purposes only, not intended for trading purposes or financial advice.

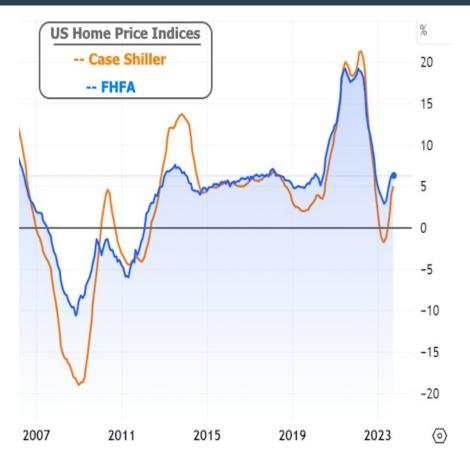
It was a similar story for the broader bond market, as seen in 10yr Treasury yields below. Stocks, meanwhile, mostly moved higher.



In terms of home prices, 2023 was notable in that Case Shiller's price index hit negative territory in year-over-year terms, but more notable because forecasts called for deeper, longer-lasting losses in late 2022. In other words, there's been an impressive ability to hold ground, even if a lot of the credit goes to a lack of inventory and a low transaction count.

© 2024 MBS Live, LLC. - This newsletter is a service of MarketNewsletters.com.

The interest rates provided in this newsletter are national averages from independent data sources. Rate/APR terms may differ from those listed above based on the creditworthiness of the borrower. All information provided "as is" for informational purposes only, not intended for trading purposes or financial advice.



It will be interesting to see how the inventory situation is impacted by lower interest rates (IF rates are able to continue moving lower). That's a big and important "IF." It will be resolved by economic data in the first quarter of 2023. The first batch of important data arrives next week with several key reports starting Wednesday. Friday's jobs report is the most important report.

Subscribe to my newsletter online at: http://housingnewsletters.com/dvohomeloans

### **Recent Economic Data**

Date	Event	Actual	Forecast	Prior		
Tuesday, Dec 26						
9:00AM	Oct FHFA Home Price Index m/m (%)	0.3%		0.6%		
9:00AM	Oct FHFA Home Prices y/y (%)	6.3%		6.1%		
9:00AM	Oct CaseShiller 20 mm nsa (%)	0.1%		0.2%		
9:00AM	Oct Case Shiller Home Prices-20 y/y (%)	4.9%	4.9%	3.9%		
Thursday, Dec 28						
8:30AM	Dec/23 Jobless Claims (k)	218K	210K	205K		
8:30AM	Nov Wholesale inventories mm (%)	-0.2%		-0.4%		
10:00AM	Nov Pending Home Sales (%)	0%	1%	-1.5%		
Friday, Dec 29						
9:45AM	Dec Chicago PMI	46.9	51	55.8		
Tuesday, Jan 02						

#### **Event Importance:**

No Stars = Insignificant Low Moderate Moderate

★★ Very Important

© 2024 MBS Live, LLC. - This newsletter is a service of MarketNewsletters.com.

The interest rates provided in this newsletter are national averages from independent data sources. Rate/APR terms may differ from those listed above based on the creditworthiness of the borrower. All information provided "as is" for informational purposes only, not intended for trading purposes or financial advice.

Date	Event	Actual	Forecast	Prior			
9:45AM	Dec S&P Global Manuf. PMI	47.9	48.2	49.4			
Wednesday, Jan 03							
7:00AM	Dec/29 MBA Purchase Index	140.7		148.7			
7:00AM	Dec/29 MBA Refi Index	358.2		437.6			
10:00AM	Dec ISM Manufacturing PMI	47.4	47.1	46.7			
10:00AM	Nov USA JOLTS Job Openings	8.79M	8.85M	8.733M			
2:00PM	FOMC Minutes						
Thursday, Jan 04							
7:30AM	Dec Challenger layoffs (k)	34.817K		45.51K			
8:15AM	Dec ADP jobs (k)	164K	115K	103K			
8:30AM	Dec/30 Jobless Claims (k)	202K	216K	218K			
Friday, Jan 05							
8:30AM	Dec Non Farm Payrolls	216K	170K	199K			
8:30AM	Dec Unemployment rate mm (%)	3.7%	3.8%	3.7%			
10:00AM	Dec ISM N-Mfg PMI	50.6	52.6	52.7			

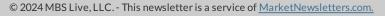
December 29, 2023

# Saving the World One Home Loan at a time!

My mission is to help my clients realize their dream of home ownership through providing best in class mortgage solutions, innovative processes, and superior, personalized service.

With 19+ years in residential lending, I AM THE MORTGAGE EXPERT YOU NEED.

Dennis Vo



The interest rates provided in this newsletter are national averages from independent data sources. Rate/APR terms may differ from those listed above based on the creditworthiness of the borrower. All information provided "as is" for informational purposes only, not intended for trading purposes or financial advice.