

Dennis Vo
Vice President, Top 1% Mortgage Originator in America,
CMG Home Loans
NMLS# 202984 (www.nmlsconsumeraccess.org) CMG

Mobile: 713-725-4649 dennis@dvohomeloans.com View My Website

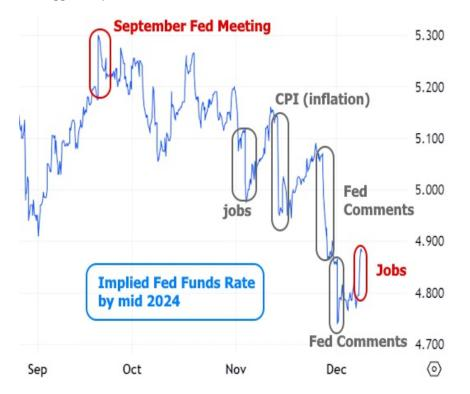
What's at Stake With Next Week's Fed Announcement and Inflation Data?

It was mostly a great week for mortgage rates with the average lender near the best levels in months through Thursday. Friday's jobs report pushed rates back up a bit, but not excessively. Next week's two big ticket events could set the tone for the rest of the year. Ultimately, that's exactly what's at stake.

2136 NW 1st Ave Suite 200 Miami, FL 33127

Is it melodramatic to say that the scheduled events in a 48 hour window could set the tone for the rest of the year? Not at all, actually. Rates have been reliably reacting to the same set of inputs for months and if this past week is any indication, it doesn't show signs of stopping.

We can observe these reactions in both long and short term rates. The shortest-term rate is that set by the Fed itself. Since the market is certain the Fed Funds Rate won't change for at least several months, let's take a look at the futures contract that estimates the June 2024 level. The chart shows the same categories of events (Fed communications, jobs, and inflation) having the biggest impacts.



Let's zoom in to focus on this week's movement specifically. There were two key reports that generated both movement and volume: Job Openings on

National Average Mortgage Rates



	Rate	Change	Points					
Mortgage News Daily								
30 Yr. Fixed	7.09%	+0.07	0.00					
15 Yr. Fixed	6.56%	+0.03	0.00					
30 Yr. FHA	6.62%	+0.07	0.00					
30 Yr. Jumbo	7.35%	+0.04	0.00					
5/1 ARM	7.30%	+0.06	0.00					
Freddie Mac								
30 Yr. Fixed	7.02%	-0.42	0.00					
15 Yr. Fixed	6.28%	-0.48	0.00					

Rates as of: 5/17

© 2024 MBS Live, LLC. - This newsletter is a service of MarketNewsletters.com.

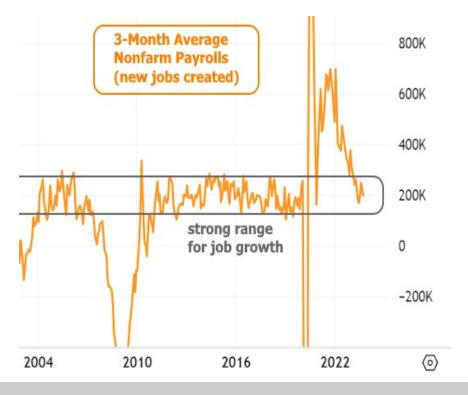
The interest rates provided in this newsletter are national averages from independent data sources. Rate/APR terms may differ from those listed above based on the creditworthiness of the borrower. All information provided "as is" for informational purposes only, not intended for trading purposes or financial advice.

Tuesday and the big jobs report on Friday.

Job openings remain historically high, but have been moving in a rate-friendly direction. The Fed wants to see the labor market cool off a bit or it worries that inflation will be harder to control. That's why this week's job openings data helped rates move lower.



Despite being in line with historical levels, Friday's nonfarm payrolls (a count of new jobs created or lost) made a different case.

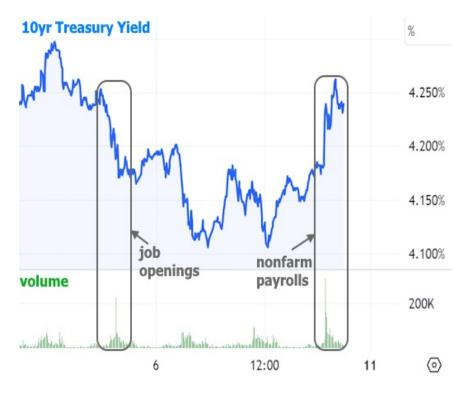


© 2024 MBS Live, LLC. - This newsletter is a service of MarketNewsletters.com.

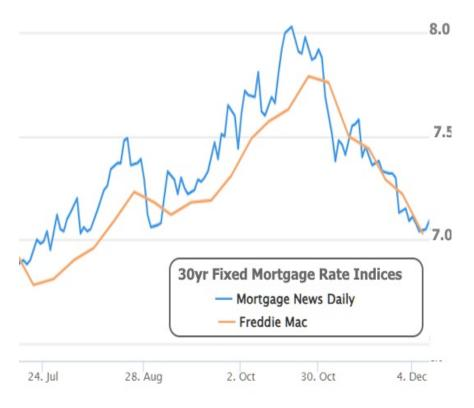
The interest rates provided in this newsletter are national averages from independent data sources. Rate/APR terms may differ from those listed above based on the creditworthiness of the borrower. All information provided "as is" for informational purposes only, not intended for trading purposes or financial advice.

Read or subscribe to my newsletter online at: http://housingnewsletters.com/dvohomeloans

You can't tell by looking at the chart, but payrolls came in higher than expected. The unemployment rate was also lower than expected. Neither are good for rates, but the reaction wasn't extreme as far as longer-term rates (like 10yr Treasury yields) were concerned.



Mortgage rates also moved a hair higher, but are still effectively in line with their best levels in months.



© 2024 MBS Live, LLC. - This newsletter is a service of MarketNewsletters.com.

The interest rates provided in this newsletter are national averages from independent data sources. Rate/APR terms may differ from those listed above based on the creditworthiness of the borrower. All information provided "as is" for informational purposes only, not intended for trading purposes or financial advice.

Read or subscribe to my newsletter online at: http://housingnewsletters.com/dvohomeloans

If we zoom out on the Treasury chart in a similar manner, Friday's yield spike also looks like no big deal in the bigger picture. It's more of an afterthought in the process of erasing the losses seen after the Fed spooked the rate market at the September meeting.



That brings us full circle with next week's Fed meeting. The Fed's September announcement spooked the bond market due to the proverbial "DOTS." This refers to the dot plot the Fed uses to convey its quarterly forecast for the general path of the Fed Funds Rate.

September's dots showed the Fed holding the Fed Funds Rate "higher for longer"--a likelihood that financial markets adjusted to by the end of October. November and early December have seen traders pull back on their Fed rate expectations.

The timing is important because next Wednesday is the first new dot plot since September 20th. Traders hope/expect to see a more measured outlook versus spooky September. They'll almost certainly get it, but the question is HOW much more measured.

The Fed may not even know their final answers to the dot plot questions at this point. Some of the dots could be changing right up to the buzzer due to the timing of the Consumer Price Index (CPI) which comes out just over 24 hours before the Fed announcement.

CPI has been moving in the right direction, but we need to see a few more months of progress before the Fed would truly be in a position to consider rate cuts. If Tuesday's example shows good progress, some of the Fed's thought process may end up in the dot plot on Wednesday. Rates may have a volatile response to either event.

Subscribe to my newsletter online at: http://housingnewsletters.com/dvohomeloans

Recent Economic Data

Date	Event	Actual	Forecast	Prior
Monday, D	ec 04			

Event Importance:

No Stars = Insignificant

☆ Low

© 2024 MBS Live, LLC. - This newsletter is a service of MarketNewsletters.com.

The interest rates provided in this newsletter are national averages from independent data sources. Rate/APR terms may differ from those listed above based on the creditworthiness of the borrower. All information provided "as is" for informational purposes only, not intended for trading purposes or financial advice.

Read or subscribe to my newsletter online at: http://housingnewsletters.com/dvohomeloans

Date	Event	Actual	Forecast	Prior		
10:00AM	Oct Factory orders mm (%)	-3.6%	-2.8%	2.8%		
Tuesday, D	Tuesday, Dec 05					
9:45AM	Nov S&P Global Services PMI	50.8	50.8	50.6		
10:00AM	Nov ISM N-Mfg PMI	52.7	52	51.8		
10:00AM	Oct USA JOLTS Job Openings	8.733M	9.3M	9.553M		
Wednesda	y, Dec 06					
7:00AM	Dec/01 MBA Refi Index	373.3		327.8		
7:00AM	Dec/01 MBA Purchase Index	144.5		144.9		
8:15AM	Nov ADP jobs (k)	103K	130K	113K		
8:30AM	Q3 Unit Labour Costs QoQ Final	-1.2%	-0.9%	3.2%		
Thursday,	Dec 07					
8:30AM	Dec/02 Jobless Claims (k)	220K	222K	218K		
Friday, Dec	08					
8:30AM	Nov Average earnings mm (%)	0.4%	0.3%	0.2%		
8:30AM	Nov Non Farm Payrolls	199K	180K	150K		
8:30AM	Nov Unemployment rate mm (%)	3.7%	3.9%	3.9%		
10:00AM	Dec Sentiment: 1y Inflation (%)	3.1%		4.5%		
10:00AM	Dec Consumer Sentiment (ip)	69.4	62	61.3		
Monday, D	ec 11					
11:30AM	3-Yr Note Auction (bl)	50				
Tuesday, D	ec 12					
8:30AM	Nov y/y CORE CPI (%)	4%	4%	4%		
8:30AM	Nov m/m CORE CPI (%)	0.3%	0.3%	0.2%		
1:00PM	30-Year Bond Auction	4.344%		4.769%		
Wednesda	Wednesday, Dec 13					
8:30AM	Nov Core Producer Prices YY (%)	2%	2.2%	2.4%		
2:00PM	Fed Interest Rate Decision	5.5%	5.5%	5.5%		
2:00PM	FOMC Economic Projections					
2:30PM	Fed Press Conference					
Thursday,	Dec 14		'			
8:30AM	Nov Import prices mm (%)	-0.4%	-0.8%	-0.8%		
	Dec/09 Jobless Claims (k)	202K	220K	220K		
8:30AM	Nov Retail Sales (%)	0.3%	-0.1%	-0.1%		
Friday, Dec	: 15					
8:30AM	Dec NY Fed Manufacturing	-14.5	2	9.1		
	Nov Industrial Production (%)	0.2%	0.3%	-0.6%		
9:45AM	Dec S&P Global Services PMI	51.3	50.6	50.8		
Wednesday, Jan 10						
	10-yr Note Auction (bl)	37				
	, ,	-				



 $\ \odot$ 2024 MBS Live, LLC. - This newsletter is a service of $\ \underline{\mathsf{MarketNewsletters.com.}}$

The interest rates provided in this newsletter are national averages from independent data sources. Rate/APR terms may differ from those listed above based on the creditworthiness of the borrower. All information provided "as is" for informational purposes only, not intended for trading purposes or financial advice.

Date Event Actual Forecast Prior

Saving the World One Home Loan at a time!

My mission is to help my clients realize their dream of home ownership through providing best in class mortgage solutions, innovative processes, and superior, personalized service.

With 19+ years in residential lending, I AM THE MORTGAGE EXPERT YOU NEED.

Dennis Vo

